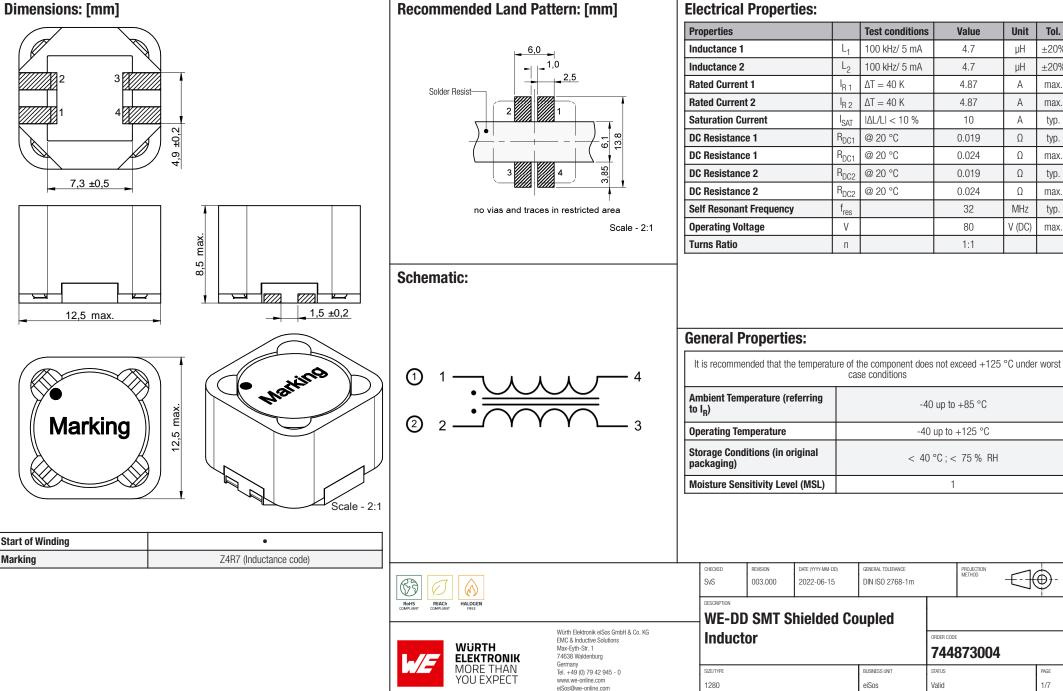
**Dimensions:** [mm]



Tol.

±20%

±20%

max.

max.

typ.

typ.

max.

typ.

max.

typ.

max.

PAGE

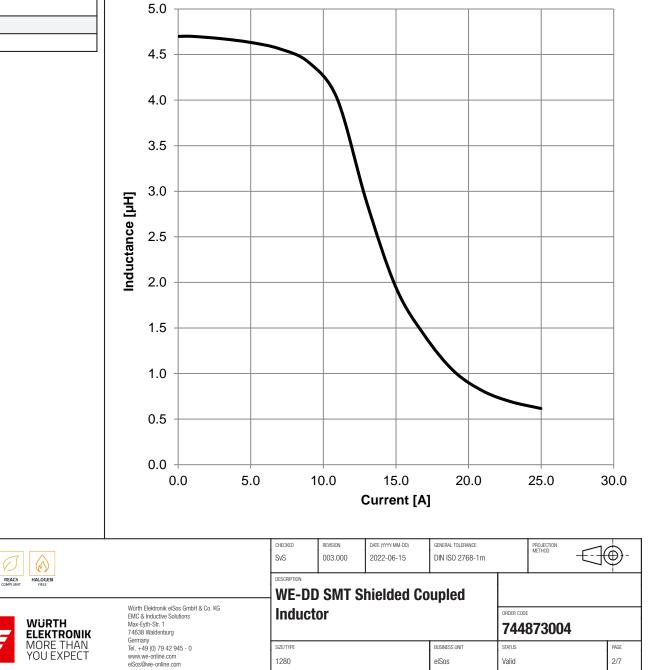
1/7

This electronic component has been designed and developed for usage in general electronic equipment only. This product is neasonably expected to cause severe personal injury or death, unless the parties have executed an agreement specifically governing such use. Moreover Würth Elektronik eiSos GmbH & Co KG products are neither designed nor intended for use in areas such as military, aerospace, aviation, nuclear control, train control, tr

## **Certification:**

| RoHS Approval  | Compliant [2011/65/EU&2015/863]     |  |  |  |  |  |
|----------------|-------------------------------------|--|--|--|--|--|
| REACh Approval | Conform or declared [(EC)1907/2006] |  |  |  |  |  |
| Halogen Free   | Conform [JEDEC JS709B]              |  |  |  |  |  |

**Typical Inductance vs. Current Characteristics:** 

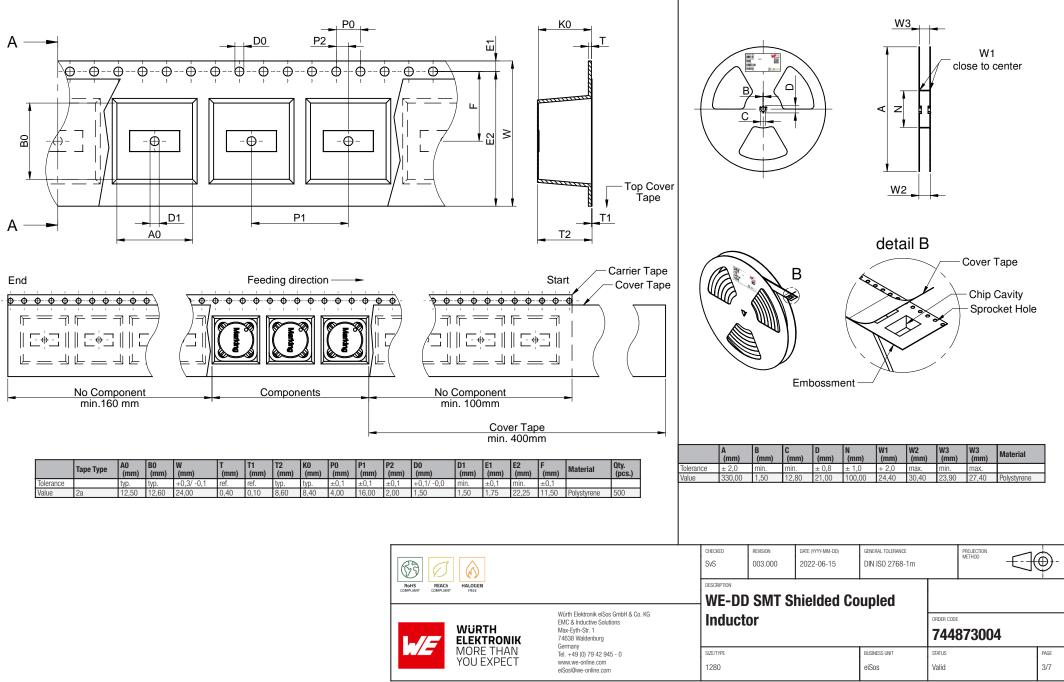


This electronic component has been designed and developed for usage in general electronic equipment only. This product is not authorized for use in equipment where a higher safety standard and reliability standard is especially required or where a failure of the product is reasonably expected to cause severe personal injury or death, unless the parties have executed an agreement specifically governing such use. Moreover Wurth Elektronik elSos GmbH & Co KG must be information intended for use in equipment where a higher safety standard and reliability standard and reliability standard is especially required or where a failure of the product is reasonably expected to cause severe personal injury or death, unless the parties have executed an agreement specifically governing such use. Moreover Wurth Elektronik elSos GmbH & Co KG must be information intended for use in equivalent is especially required or where a failure of the product is reasonably expected to cause severe personal injury or death, unless the parties have executed an agreement specifically governing such use. Moreover Wurth Elektronik elSos GmbH & Co KG must be information network etc.. Wurth Elektronik elSos GmbH & Co KG must be information intended to use is electronic component which is used in electrical circuits there adjust high standard is especially caused in the electronic component which is used in electrical circuits there are electrical circuits th

F

RoHS COMPLIANT

# Packaging Specification - Tape and Reel: [mm]



This electronic component has been designed and developed for usage in general electronic equipment only. This product is not authorized for use in equipment where a higher safety standard and reliability standard and reliability standard is especially required or where a failure of the product is reasonably expected to cause severe personal injury or death, unless the parties have executed an agreement specifically governing such use. Moreover Wurth Elektronik elSos GmbH & Co KG must be informed on every electronic component which is used in efficially governing such use, interview of use as even executed an agreement specifically governing such use. Moreover Wurth Elektronik elSos GmbH & Co KG must be information interview of acus severe personal injury or death, unless the parties have executed an agreement specifically governing such use, interview of its standard in entry of the product is reasonably expected to cause severe personal injury or death, unless the parties have executed an agreement specifically governing such use, interview of its standard in entry of the product is reasonably expected to cause severe personal injury or death, unless the parties have executed an agreement specifically governing such use, interview of its standard and reliability functions (standard in entry), trainsportation signal, disaster prevention, medical, public information network etc.. Wurth Elektronik elSos GmbH & Co KG must be information entry of the product is executed an agreement specifical trains the test require high adret elebility functions or performance.

|                             |                                | N <sub>c</sub>                         |  |                                     |  |   |           |                        |                              |                        |                   |                        |             |
|-----------------------------|--------------------------------|--|--|-------------------------------------|--|---|-----------|------------------------|------------------------------|------------------------|-------------------|------------------------|-------------|
| Talaasaa                    | L <sub>C</sub><br>(mm)         | W <sub>C</sub><br>(mm)                 | H <sub>C</sub><br>(mm)                     | No. of<br>Reel (pcs.)               | Qty.<br>(pcs.)                             | Material  |           |                        |                              |                        |                   |                        |             |
| Tolerance<br>Value          | typ.<br>355,00                 | typ.<br>355,00                         | typ.<br>225,00                             | 6                                   | 3000                                       | Paper   |           |                        |                              |                        |                   |                        |             |
|                             |                                |  |  |                                     |  |   | CHECKED   | REVISION               | DATE (YYYY-MM-DD)            | GENERAL TOLERANCE      | PROJEC            |                        | <b>-</b>    |
|                             |                                |  |  |                                     | HALOGEN<br>FREE                            |   | SVS       | 003.000                | 2022-06-15                   | DIN ISO 2768-1m        |                   |                        |             |
|                             |                                |  |  | COMPLIANT COMPLIAN                  | IT FREE                                    | Würth Elektronik eiSos GmbH & Co. KG  | WE-D      |                        | Shielded C                   | oupled                 |                   |                        |             |
|                             |                                |  |  |                                     | WURTH<br>ELEKTRONIK<br>MORE THAN           | EMC & Inductive Solutions<br>Max-Eyth-Str. 1<br>74638 Waldenburg                  | Induc     | tor                    |                              |                        | ORDER CODE 744873 | 004                    |             |
|                             |                                |  |  | W/E                                 | MORE THAN<br>YOU EXPECT                    | Germany<br>Tel. +49 (0) 79 42 945 - 0<br>www.we-online.com<br>eiSos@we-online.com | SIZE/TYPE |                        |                              | BUSINESS UNIT<br>eiSos | status<br>Valid   |                        | PAGE<br>4/7 |
| component has been designed | and developed for usage in gen | eral electronic equipment only. This p | roduct is not authorized for use in equipr | nent where a higher safety standard | l and reliability standard is especially r | equired or where a failure of the product is reasonably exp                       |           | nal injury or death, u | inless the parties have exec |                        |                   | Moreover Würth Elektro |             |

This electronic component has been designed and developed for usage in general electronic equipment only. This product is not authorized for use in equipment where a higher safety standard and reliability standard is especially required or where a failure of the product is reasonably expected to cause severe personal injury or death, unless the parties have executed an agreement specifically governing such use. Moreover Wirth Elektronik elSos GmbH & Co KG must be informed for use in areas such as military, aerospace, aviation, nuclear control, submarine, transportation signal, disaster prevention, medical, public information network etc.. Wurth Elektronik elSos GmbH & Co KG must be informed about the intent of such usage before the design-in stage. In addition, sufficient reliability evaluation checks for safety must be performed on every electronic component which is used in electrical circuits that require high safety and reliability functions or performance.

# **Classification Reflow Profile for SMT components:**



# **Classification Reflow Soldering Profile:**

| Profile Feature   |                    | Value                           |
|---|--------------------|---------------------------------|
| Preheat Temperature Min   | T <sub>s min</sub> | 150 °C                          |
| Preheat Temperature Max   | T <sub>s max</sub> | 200 °C                          |
| Preheat Time $t_s$ from $T_{s \min}$ to $T_{s \max}$                      | t <sub>s</sub>     | 60 - 120 seconds                |
| Ramp-up Rate (T <sub>L</sub> to T <sub>P</sub> )                          |                    | 3 °C/ second max.               |
| Liquidous Temperature   | TL                 | 217 °C                          |
| Time $\mathbf{t}_{\mathrm{L}}$ maintained above $\mathbf{T}_{\mathrm{L}}$ | tL                 | 60 - 150 seconds                |
| Peak package body temperature   | Т <sub>р</sub>     | $T_p \le T_c$ , see Table below |
| Time within 5°C of actual peak temperature                                | t <sub>p</sub>     | 20 - 30 seconds                 |
| Ramp-down Rate (T <sub>P</sub> to T <sub>L</sub> )                        |                    | 6 °C/ second max.               |
| Time 25°C to peak temperature   |                    | 8 minutes max.                  |

refer to IPC/ JEDEC J-STD-020E

# Package Classification Reflow Temperature (T<sub>c</sub>):

| Properties  | Volume mm <sup>3</sup><br><350 | Volume mm <sup>3</sup><br>350-2000 | Volume mm <sup>3</sup><br>>2000 |
|---|--------------------------------|------------------------------------|---------------------------------|
| PB-Free Assembly I Package Thickness<br>< 1.6 mm        | 260 °C                         | 260 °C                             | 260 °C                          |
| PB-Free Assembly   Package Thickness<br>1.6 mm - 2.5 mm | 260 °C                         | 250 °C                             | 245 °C                          |
| PB-Free Assembly I Package Thickness > 2.5 mm           | 250 °C                         | 245 °C                             | 245 °C                          |

refer to IPC/ JEDEC J-STD-020E

| w/E   | ELEKTRONIK 74638 Waldenburg<br>Germany<br>MORE THAN Tel. +49 (0) 79 42 945 - 0<br>YOU EXPECT www.we-online.com<br>eiSos@we-online.com | size/type<br>1280         |          |                     | BUSINESS UNIT<br>eiSos          | status<br>Valid                      | 073004 |                         | PAGE<br>5/7    |   |  |
|---|---|---------------------------|----------|---------------------|---------------------------------|--------------------------------------|--------|-------------------------|----------------|---|--|
| Würh Elektronik eißos GmbH & Co. KG<br>EMC & Inductive Solutions<br>WüRTH Max-Eyth-Str. 1 |   | EMC & Inductive Solutions | Inductor |                     |                                 |                                      |        | ORDER CODE<br>744873004 |                |   |  |
| ROHTS REACH HALOGEN<br>COMPLIANT COMPLIANT FREE   |   | WE-DE                     | ) SMT S  | hielded Co          | upled                           |                                      | •      |                         |                |   |  |
|   |   |                           | CHECKED  | REVISION<br>003.000 | DATE (YYYY-MM-DD)<br>2022-06-15 | general tolerance<br>DIN ISO 2768-1m |        | PROJECTION<br>METHOD    | $- \bigcirc ($ | € |  |

This electronic component has been designed and developed for usage in general electronic equipment only. This product is not authorized for use in equipment where a higher safety standard and reliability standard and rel

## **Cautions and Warnings:**

# The following conditions apply to all goods within the product series of STAR-TEC of Würth Elektronik eiSos GmbH & Co. KG:

### General:

The usage and operation of the product within ambient conditions, which probably alloy or harm the wire isolation, has to be avoided.

f the product is potted in customer applications, the potting material might shrink during and after hardening. The product is exposed to the pressure of the potting material with the effect that the core, wire and termination is possibly damaged by this pressure and so the electrical as well as the mechanical characteristics are endangered to be affected. After the potting material is cured, the core, wire and termination of the product have to be checked if any reduced electrical or mechanical functions or destructions have occurred.

The responsibility for the applicability of customer specific products and use in a particular customer design is always within the authority of the customer. All technical specifications for standard products do also apply to customer specific products.

Cleaning agents that are used to clean the customer application might damage or change the characteristics of the component, body, pins or termination.

Direct mechanical impact to the product shall be prevented as the iron powder material of the core could flake or in the worst case it could break.

### **Product specific:**

Follow all instructions mentioned in the data sheet, especially:

- The soldering profile has to be complied with according to the technical reflow soldering specification, otherwise this will void the warranty.
- All products shall be used before the end of the period of 12 months based on the product date code, if not a 100% solderability can't be ensured.
- · Violation of the technical product specifications such as exceeding the nominal rated current will void the warranty.

|                         | CHECKED   | REVISION<br>003.000        | DATE (YYYY-MM-DD)<br>2022-06-15 | general tolerance<br>DIN ISO 2768-1m |                        | PROJECTION<br>METHOD | $-\bigcirc$ | <b>⊕</b> - |             |  |
|-------------------------|---|----------------------------|---------------------------------|--------------------------------------|------------------------|----------------------|-------------|------------|-------------|--|
| ROHS REACH HALDGEN FREE |   | WE-DD SMT Shielded Coupled |                                 |                                      |                        |                      |             |            |             |  |
|                         | Würth Elektronik eiSos GmbH & Co. KG<br>EMC & Inductive Solutions<br>Max-Eyth-Str. 1<br>74638 Waldenburg<br>Germany | Induct                     | or                              |                                      |                        | ORDER CODE           | 373004      |            |             |  |
| MORE THAN<br>YOU EXPECT | einany<br>Tel. +49 (0) 79 42 945 - 0<br>www.we-online.com<br>elSos@we-online.com                                    | size/type<br>1280          |                                 |                                      | BUSINESS UNIT<br>eiSos | status<br>Valid      |             | 1          | PAGE<br>6/7 |  |

This electronic component has been designed and developed for usage in general electronic equipment only. This product is not authorized for use in equipment where a higher safety standard and reliability standard is especially required or where a failure of the product is reasonably expected to cause severe personal injury or death, unless the parties have executed an agreement specifically governing such use. Moreover Würth Elektronik elSos GmbH & Co KG must be informed on every electronic component where a higher safety standard and reliability standard is especially required or where a failure of the product is reasonably expected to cause severe personal injury or death, unless the parties have executed an agreement specifically governing such use. Moreover Würth Elektronik elSos GmbH & Co KG must be information intervork etc... Würth Elektronik elSos GmbH & Co KG must be information intervork etc... Würth Elektronik elSos GmbH & Co KG must be information intervork etc... Würth Elektronik elSos GmbH & Co KG must be informed about the intent of such usage before the design-in stage. In addition, sufficient reliability evaluation checks for safety must be performation component which is used in electrical circuits there are executed an electrical circuits there are electri

## **Important Notes**

# The following conditions apply to all goods within the product range of Würth Elektronik eiSos GmbH & Co. KG:

### **1. General Customer Responsibility**

Some goods within the product range of Würth Elektronik eiSos GmbH & Co. KG contain statements regarding general suitability for certain application areas. These statements about suitability are based on our knowledge and experience of typical requirements concerning the areas, serve as general guidance and cannot be estimated as binding statements about the suitability for a customer application. The responsibility for the applicability and use in a particular customer design is always solely within the authority of the customer. Due to this fact it is up to the customer to evaluate, where appropriate to investigate and decide whether the device with the specific product characteristics described in the product specification is valid and suitable for the respective customer application or not.

## 2. Customer Responsibility related to Specific, in particular Safety-Relevant Applications

It has to be clearly pointed out that the possibility of a malfunction of electronic components or failure before the end of the usual lifetime cannot be completely eliminated in the current state of the art, even if the products are operated within the range of the specifications. In certain customer applications requiring a very high level of safety and especially in customer applications in which the malfunction or failure of an electronic component could endanger human life or health it must be ensured by most advanced technological aid of suitable design of the customer application that no injury or damage is caused to third parties in the event of malfunction or failure of an electronic component. Therefore, customer is cautioned to verify that data sheets are current before placing orders. The current data sheets can be downloaded at www.we-online.com.

### 3. Best Care and Attention

Any product-specific notes, cautions and warnings must be strictly observed. Any disregard will result in the loss of warranty.

### 4. Customer Support for Product Specifications

Some products within the product range may contain substances which are subject to restrictions in certain jurisdictions in order to serve specific technical requirements. Necessary information is available on request. In this case the field sales engineer or the internal sales person in charge should be contacted who will be happy to support in this matter.

### 5. Product R&D

Due to constant product improvement product specifications may change from time to time. As a standard reporting procedure of the Product Change Notification (PCN) according to the JEDEC-Standard inform about minor and major changes. In case of further queries regarding the PCN, the field sales engineer or the internal sales person in charge should be contacted. The basic responsibility of the customer as per Section 1 and 2 remains unaffected.

## 6. Product Life Cycle

Due to technical progress and economical evaluation we also reserve the right to discontinue production and delivery of products. As a standard reporting procedure of the Product Termination Notification (PTN) according to the JEDEC-Standard we will inform at an early stage about inevitable product discontinuance. According to this we cannot guarantee that all products within our product range will always be available. Therefore it needs to be verified with the field sales engineer or the internal sales person in charge about the current product availability expectancy before or when the product for application design-in disposal is considered. The approach named above does not apply in the case of individual agreements deviating from the foregoing for customer-specific products.

## 7. Property Rights

All the rights for contractual products produced by Würth Elektronik eiSos GmbH & Co. KG on the basis of ideas, development contracts as well as models or templates that are subject to copyright, patent or commercial protection supplied to the customer will remain with Würth Elektronik eiSos GmbH & Co. KG does not warrant or represent that any license, either expressed or implied, is granted under any patent right, copyright, mask work right, or other intellectual property right relating to any combination, application, or process in which Würth Elektronik eiSos GmbH & Co. KG components or services are used.

### 8. General Terms and Conditions

Unless otherwise agreed in individual contracts, all orders are subject to the current version of the "General Terms and Conditions of Würth Elektronik eiSos Group", last version available at www.we-online.com.

|  |   |                         |  | CHECKED<br>SVS | REVISION<br>003.000 | DATE (YYYY-MM-DD)<br>2022-06-15 | GENERAL TOLERANCE<br>DIN ISO 2768-1m |            | PROJECTION<br>METHOD | -           | <b>⊕</b> - |
|--|---|-------------------------|--|----------------|---------------------|---------------------------------|--------------------------------------|------------|----------------------|-------------|------------|
|  | Rents COMPLIANT HALOGEN<br>COMPLIANT HELE<br>WÜRTH Elektronik eiSos GmbH & Co. KG<br>ENC & Inductive Solutions<br>Max-Eyth-Sr. 1<br>74638 Waldenburg<br>Germany |                         | WE-DD SMT Shielded Coupled   |                |                     |                                 |                                      |            |                      |             |            |
|  |   |                         | EMC & Inductive Solutions<br>Max-Eyth-Str. 1                           | Induct         | or                  |                                 |                                      | ORDER CODE | 873004               | ļ.          |            |
|  | /=  | MORE THAN<br>YOU EXPECT | Tel. +49 (0) 79 42 945 - 0<br>www.we-online.com<br>eiSos@we-online.com |                |                     | BUSINESS UNIT<br>eiSos          | status<br>Valid                      |            |                      | page<br>7/7 |            |

This electronic component has been designed and developed for usage in general electronic equipment only. This product is not authorized for use in equipment where a higher safety standard and reliability standard is especially required or where a failure of the product is reasonably expected to cause severe personal injury or death, unless the parties have executed an agreement specifically governing such use. Moreover Würth Elektronik elSos GmbH & Co KG must be informed on every electronic component which is used in entential tracium signal, advantine, transportation (automotive control, train control, ship control), train control, ship control, train control, train control, train control, ship control, train control, ship control, train control, trai