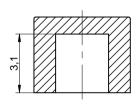
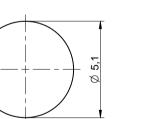
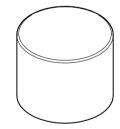


sectional drawing A-A







MATERIAL

> Basic: POM UL HB

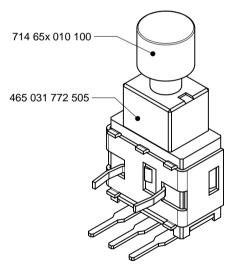
MOUNTING INSTRUCTION

>Cap is only to be fitted after the soldering process. Soldering process includes reflow or wave soldering

PACKAGING INFORMATION

>Bag

Part number	Color
714 651 010 100	black
714 656 010 100	red



Scale - 5:1

				Würth Elektronik eiSos GmbH & Co	CREATED DaF	CHECKED MTH	GENERAL TOLERA DIN ISO 2768	METHO)- SIZE A4	
				Max-Eyth-Str. 1 74638 Waldenburg		DESCRIPTION ASSSW		1	TECHNICAL REFERENCE		
				Germany com. +49 79 42 945 - 0 	<u> </u>		Push button switch mm actuator		ORDER CODE 714 65x 010	100	
а	applications isometric view	2015-03-17	DaF	www.we-online.de —		SIZE	STATUS		DATE	BUSINESS UNIT	PAGE
REV.	FILE	DATE	BY	eiSos@we-online.de	WÜRTH ELEKTRONIK	5.1*5.1mm	Relea	sed	2015-02-09	SWITCH	1 /1