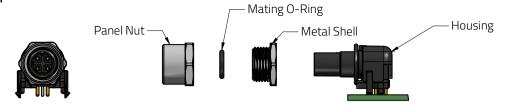
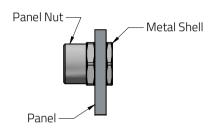
Step 1.



Step 2.

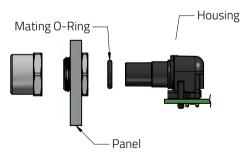
Install Metal Shell onto Panel

Tighten Panel Nut, Recommended tightening, torque: 6-8 kgf-cm

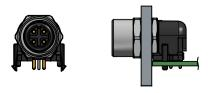


Step 3.

Install Mating O-Ring onto Housing and then install Housing into already mounted Shell.



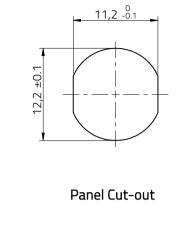
Step 4.

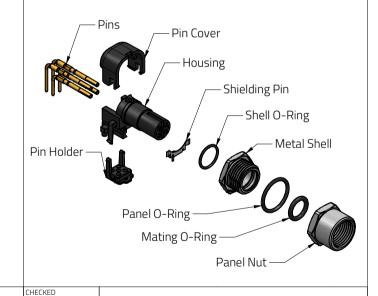




Würth Elektronik eiSos GmbH & Co. KG EMC & Inductive Solutions Max-Eyth-Str. 1 74638 Waldenburg Germany Tel. +49 (0) 79 42 945 - 0

Tel. +49 (0) 79 42 945 - 0 www.we-online.com eiSos@we-online.com





DESCRIPTION

CPo

CREATED

MDa

Assembly instructions WR-CIRCM12 Panel PCB Angled Metal - 643 270 100 3xx & 643 280 100 3xx

REVISION	STATUS	DATE	BUSINESS UNIT
001.001	Valid	2022-02-28	eiCan