
## **OPERATING INSTRUCTIONS:**

A


1

Insert the FFC into the FPC:


OR




**B** Withdraw the FFC from the FPC:



## **PRECAUTIONS:**



Insert the FFC horizontally until the conductor almost disappears. The conductor must hit the end of the FPC housing.



Würth Elektronik eiSos GmbH & Co. KG EMC & Inductive Solutions GM Max-Eyth-Str. 1 74638 Waldenburg Caution and Warning 6871xx188722 Germany Tel. +49 (0) 79 42 945 - 0 WüRTH www.we-online.com **ELEKTRONIK** eiSos@we-online.com MORE THAN REVISION DATE (YYYY-MM-DD) BUSINESS UNIT 001.000 Valid 2018-05-16 eiCan