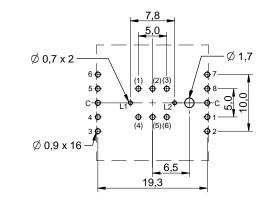


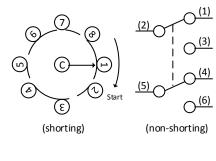
RoHS

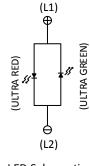
Recommended Land Pattern: [mm]



Scale - 1,5:1

Schematic:





Circuit Diagram



Scale - 1,5:1

			1	CHECKED ELin	REVISION 001.001	DATE (YYYY-MM-DD) 2021-10-14	GENERAL TOLERANCE DIN ISO 2768-1m			⊕ -
REACh	HALOGEN			DESCRIPTION	TL THT	Illuminate	d Rotary			<u> </u>
=		Würth Elektronik ei EMC & Inductive So Max-Eyth-Str. 1 74638 Waldenburg Germany		Push E	Button S	witch		ORDER CODE	RV12172100	
	MORE THAN YOU EXPECT	Tel. +49 (0) 79 42 www.we-online.co eiSos@we-online.co	m	size/type 20 x 20 mm			BUSINESS UNIT eiCan	status Valid		PAGE 1/9

This electronic component has been designed and developed for usage in general electronic equipment only. This product is not authorized for use in equipment where a higher safety standard and reliability standard and rel

Material Properties:

Diffuser Plate MaterialPCDiffuser Plate Flammability RatingUL94 HBDiffuser Plate ColorWhiteActuator MaterialPA66Actuator MaterialDiffuser Plate ColorActuator Flammability RatingUL94 HBActuator ColorBlackFrame MaterialPA66Frame MaterialDiffuser Plate ColorBlackBlackFrame MaterialCopper AlloyStationary Contact MaterialCopper AlloyMoveable Contact PlatingSilverSpring MaterialStainless SteelSpring Molder MaterialCopper AlloyTerminal MaterialCopper AlloyLED Terminal MaterialCopper Alloy					
Diffuser Plate Flammability RatingUL94 HBDiffuser Plate ColorWhiteActuator MaterialPA66Actuator MaterialUL94 HBActuator ColorBlackFrame MaterialPA66Frame MaterialPA66Frame ColorBlackFrame ColorBlackStationary Contact MaterialCopper AlloyStationary Contact PlatingSilverMoveable Contact PlatingSilverSpring MaterialStainless SteelSpring MaterialCopper AlloyIterminal MaterialCopper Alloy	Cover Material	Stainless Steel			
RatingDUSATINGDiffuser Plate ColorWhiteActuator MaterialPA66Actuator Flammability RatingUL94 HBActuator ColorBlackFrame MaterialPA66Frame MaterialUL94 HBFrame ColorBlackFrame ColorBlackStationary Contact MaterialCopper AlloyStationary Contact MaterialCopper AlloyMoveable Contact MaterialStainless SteelSpring MaterialStainless SteelSpring Holder MaterialCopper AlloyIterminal MaterialCopper AlloyLED Terminal MaterialCopper Alloy	Diffuser Plate Material	PC			
Actuator MaterialPA66Actuator Flammability RatingUL94 HBActuator ColorBlackFrame MaterialPA66Frame MaterialUL94 HBFrame ColorBlackStationary Contact MaterialCopper AlloyStationary Contact PlatingSilverMoveable Contact PlatingSilverSpring MaterialStainless SteelSpring MaterialCopper AlloyImage: Spring Holder MaterialCopper AlloyImage: Spring MaterialStainless SteelSpring MaterialCopper AlloyImage: Spring MaterialCopper AlloyImage: Spring MaterialStainless SteelSpring MaterialCopper AlloyImage: Spring MaterialCopper Alloy	Diffuser Plate Flammability Rating	UL94 HB			
Actuator Flammability RatingUL94 HBActuator ColorBlackFrame MaterialPA66Frame Flammability RatingUL94 HBFrame ColorBlackStationary Contact MaterialCopper AlloyStationary Contact PlatingSilverMoveable Contact PlatingSilverSpring MaterialStainless SteelSpring MaterialCopper AlloyImage: Spring Holder MaterialCopper AlloyImage: Stainless SteelStainless SteelSpring Holder MaterialCopper AlloyImage: Terminal MaterialCopper Alloy	Diffuser Plate Color	White			
Actuator ColorBlackFrame MaterialPA66Frame Flammability RatingUL94 HBFrame ColorBlackStationary Contact MaterialCopper AlloyStationary Contact PlatingSilverMoveable Contact MaterialCopper AlloyStationary Contact PlatingSilverMoveable Contact PlatingSilverSpring MaterialStainless SteelSpring MaterialCopper AlloyTerminal MaterialCopper AlloyLED Terminal MaterialCopper Alloy	Actuator Material	PA66			
Frame MaterialPA66Frame Flammability RatingUL94 HBFrame ColorBlackStationary Contact MaterialCopper AlloyStationary Contact PlatingSilverMoveable Contact MaterialCopper AlloyMoveable Contact PlatingSilverSpring MaterialStainless SteelSpring Holder MaterialCopper AlloyTerminal MaterialCopper AlloyLED Terminal MaterialCopper Alloy	Actuator Flammability Rating	UL94 HB			
Frame Flammability RatingUL94 HBFrame ColorBlackStationary Contact MaterialCopper AlloyStationary Contact PlatingSilverMoveable Contact MaterialCopper AlloyMoveable Contact PlatingSilverSpring MaterialStainless SteelSpring Holder MaterialCopper AlloyIterminal MaterialCopper AlloyLED Terminal MaterialCopper Alloy	Actuator Color	Black			
Frame ColorBlackStationary Contact MaterialCopper AlloyStationary Contact PlatingSilverMoveable Contact MaterialCopper AlloyMoveable Contact PlatingSilverSpring MaterialStainless SteelSpring Holder MaterialCopper AlloyTerminal MaterialCopper AlloyLED Terminal MaterialCopper Alloy	Frame Material	PA66			
Stationary Contact Material Copper Alloy Stationary Contact Plating Silver Moveable Contact Material Copper Alloy Moveable Contact Plating Silver Spring Material Stainless Steel Spring Holder Material Copper Alloy Terminal Material Copper Alloy LED Terminal Material Copper Alloy	Frame Flammability Rating	UL94 HB			
Stationary Contact PlatingSilverMoveable Contact MaterialCopper AlloyMoveable Contact PlatingSilverSpring MaterialStainless SteelSpring Holder MaterialStainless SteelTerminal MaterialCopper AlloyTerminal PlatingTinLED Terminal MaterialCopper Alloy	Frame Color	Black			
Moveable Contact Material Copper Alloy Moveable Contact Plating Silver Spring Material Stainless Steel Spring Holder Material Copper Alloy Terminal Material Copper Alloy LED Terminal Material Copper Alloy	Stationary Contact Material	Copper Alloy			
Moveable Contact Plating Silver Spring Material Stainless Steel Spring Holder Material Copper Alloy Terminal Plating Tin LED Terminal Material Copper Alloy	Stationary Contact Plating	Silver			
Spring Material Stainless Steel Spring Holder Material Stainless Steel Terminal Material Copper Alloy Terminal Plating Tin LED Terminal Material Copper Alloy	Moveable Contact Material	Copper Alloy			
Spring Holder Material Stainless Steel Terminal Material Copper Alloy Terminal Plating Tin LED Terminal Material Copper Alloy	Moveable Contact Plating	Silver			
Terminal Material Copper Alloy Terminal Plating Tin LED Terminal Material Copper Alloy	Spring Material	Stainless Steel			
Terminal Plating Tin LED Terminal Material Copper Alloy	Spring Holder Material	Stainless Steel			
LED Terminal Material Copper Alloy	Terminal Material	Copper Alloy			
	Terminal Plating	Tin			
LED Terminal Plating Tin	LED Terminal Material	Copper Alloy			
	LED Terminal Plating	Tin			

Electrical Properties:

Properties		Test conditions	Value	Unit	Tol.
Rated Current	I _R		100	mA	
Rated Voltage	V _R		30	V (DC)	
Contact Resistance Inital Push Button	R		50	mΩ	max.

Electrical Properties:

Properties		Test conditions	Value	Unit	Tol.
Contact Resistance After Life Test Push Button	R		200	mΩ	max.
Contact Resistance Initial Rotary	R		200	mΩ	
Contact Resistance After Life Test Rotary	R		1	Ω	max.
Insulation Resistance	R _{ISO}	500 V (DC)	100	MΩ	min.
Withstanding Voltage		1 min	500	V (AC)	
Bounce			10	ms	max.

Mechanical Properties:

Properties	Value	Unit	Tol.
Switching Degree Rotary	45	0	±2
Electrical Life Rotary ¹⁾	20000	Steps	
Schematic Rotary	1P8T		
Operation Force Push Button	250	g	±100
Electrical Life Push Button ²⁾	50000	Cycles	
Pre-travel	0.7	mm	±0.3mm
Total travel	1.8	mm	±0.3mm
Function of Push Button	momentary		
Actuation Feedback	non-tactile		
Schematic Pushbutton	DPDT		

Step- each movement
 Cycle- return to the original position

General Information:

Operating Temperature	-40 up to +85 °C
Storage Conditions (in original packaging)	< 40 °C ; < 75 % RH
Moisture Sensitivity Level (MSL)	1

	\bigotimes		CHECKED	REVISION 001.001	DATE (YYYY-MM-DD) 2021-10-14	GENERAL TOLERANCE DIN ISO 2768-1m		PROJECTION METHOD	∲-
RoHS REACh Compliant Compliant	HALOGEN				Illuminate	d Rotary			
		Würth Elektronik eiSos GmbH & Co. KG EMC & Inductive Solutions Max-Eyth-Str. 1 74638 Waldenburg Germany	Push B	Sutton S	witch		ORDER CODE	RV1217210)
	MORE THAN YOU EXPECT	Tel. +49 (0) 79 42 945 - 0 www.we-online.com elSos@we-online.com	size/type 20 x 20 mm			BUSINESS UNIT eiCan	status Valid		PAGE 2/9

This electronic component has been designed and developed for usage in general electronic equipment only. This product is not authorized for use in equipment where a higher safety standard and reliability standard is especially required or where a failure of the product is not authorized for use in equipment only. This product is not authorized for use in equipment where a higher safety standard and reliability standard is especially required or where a failure of the product is reasonably expected to cause severe personal injury or death, unless the parties have executed an agreement specifically governing such use. Moreover Würth Elektronik elSos GmbH & Co KG must be informed about the intent of such usage before the design-in stage. In addition, sufficient reliability evaluation checks for safety restriction. Quipment of were the existing control, component which is used in the require injury are deathing information. Performance.

Optical Properties:

Chip Technology	AlGaInP
Emitting Color	Red & Bright Green
Lens Type	Waterclear

Electrical & Optical Properties:

Properties		Test conditions	Value			
Properties		Test conditions	min.	typ.	max.	Unit
Peak Wavelength (Red)	λ _{Peak R}	20 mA		650		nm
Dominant Wavelength (Red)	$\lambda_{\text{Dom R}}$	20 mA		630		nm
Luminous Intensity (Red)	I _{V R}	20 mA	120	220		mcd
Forward Voltage (Red)	V _{F R}	20 mA		1.95	2.5	V
Spectral Bandwidth (Red)	Δλ R	20 mA		28		nm
Peak Wavelength (Bright Green)	λ _{Peak V}	20 mA		574		nm
Dominant Wavelength (Bright Green)	λ _{Dom V}	20 mA		567		nm
Luminous Intensity (Bright Green)	I _{V V}	20 mA	20	50		mcd
Forward Voltage (Bright Green)	V _{F V}	20 mA		2.1	2.5	V
Spectral Bandwidth (Bright Green)	Δλ V	20 mA		20		nm
Reverse Current	I _{REV}	5 V		10		μA
Viewing Angle Phi 0°	2θ _{50%}	20 mA		145		0

Absolute Maximum Ratings (Ambient Temperature 25°C):

Properties		Test conditions	Value	Unit
Power Dissipation (Red)	P _{Diss R}		75	mW
Power Dissipation (Bright Green)	P _{Diss V}		75	mW
Peak Forward Current (Red)	I _{PF R}	duty/ 10 @ 1 kHz	185	mA

Absolute Maximum Ratings (Ambient Temperature 25°C):

Properties		Test conditions	Value	Unit
Peak Forward Current (Bright Green)	I _{PF V}	duty/ 10 @ 1 kHz	150	mA
Continuous Forward Current Red	I _{F R}		30	mA
Continuous Forward Current Bright Green	I _{F V}		30	mA
Reverse Voltage	V _{REV}		5	V
ESD Threshold/ Human Body Model	V _{ESD HBM}		2000	V

Certification:

RoHS Approval	Compliant [2011/65/EU&2015/863]
REACh Approval	Conform or declared [(EC)1907/2006]
Halogen Free	Conform [IEC 61249-2-21]

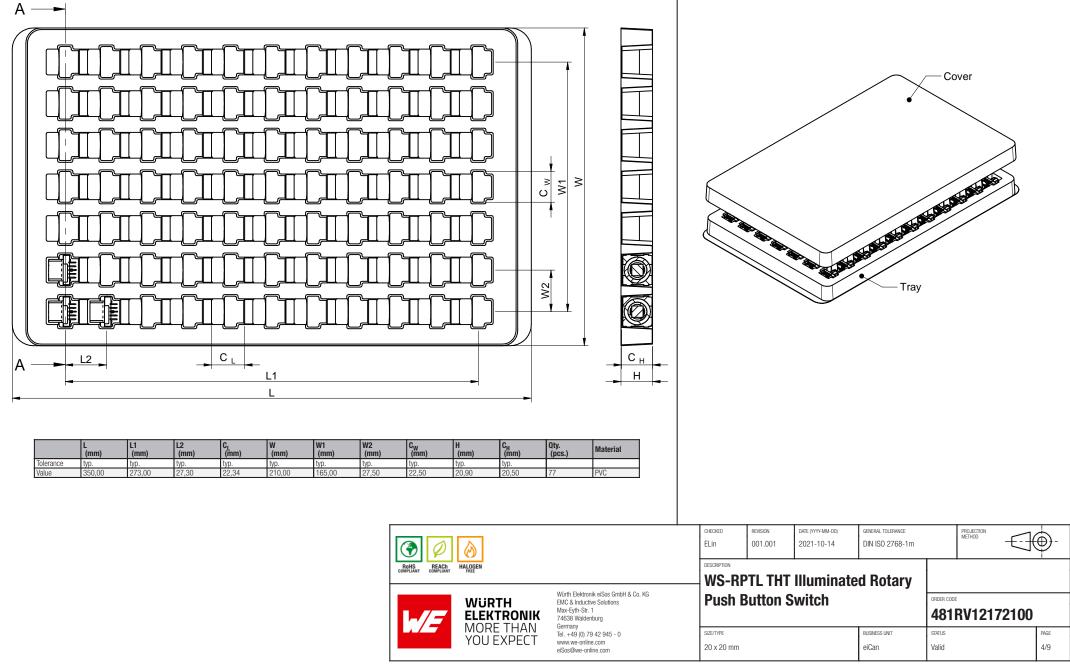
Packaging Properties:

Packaging	ESD Tray
Packaging Unit	77

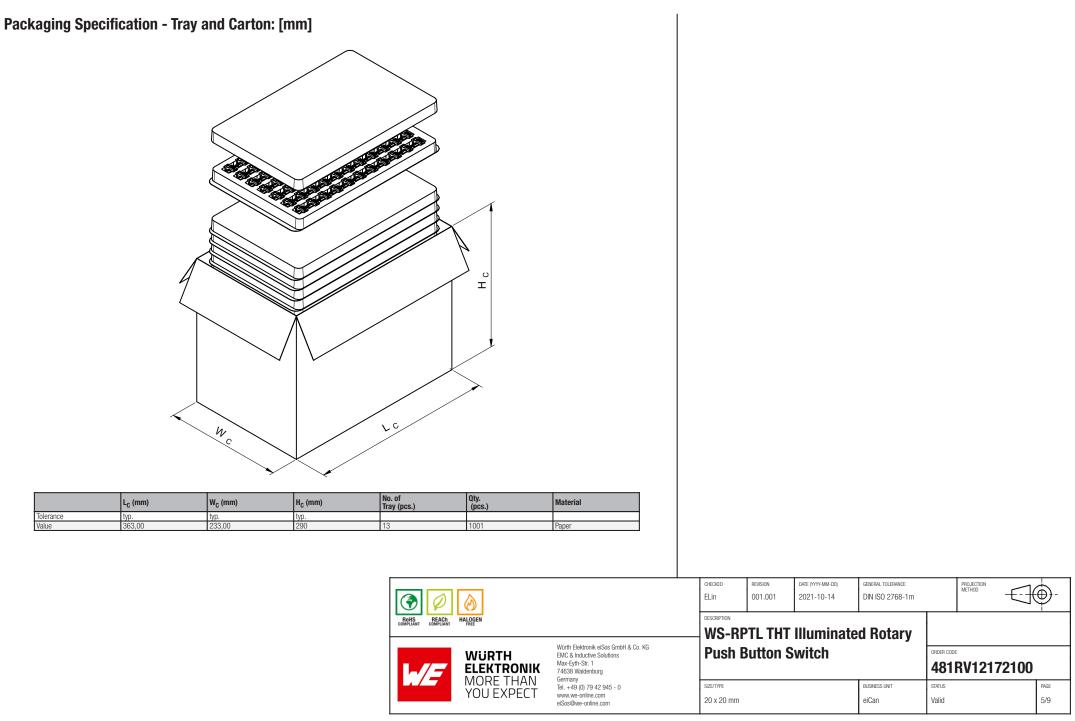
0	ROHS COMPLIANT COMPLIANT HALDGEN		CHECKED ELin	REVISION 001.001	DATE (YYYY-MM-DD) 2021-10-14	general tolerance DIN ISO 2768-1m		PROJECTION METHOD]@-	
Ro COMP			WS-RPTL THT Illuminated Rotary							
	WURTH ELEKTRONIK MORE THAN	Würth Elektronik eiSos GmbH & Co. KG EMC & Inductive Solutions Max-Eyth-Str. 1 74638 Waldenburg Germany	Push B	Sutton S	witch		ORDER CODE	RV1217210	0	
		MORE THAN YOU EXPECT	einnany Tel. +-49 (0) 79 42 945 - 0 www.we-online.com elSos@we-online.com	size/type 20 x 20 mm			BUSINESS UNIT eiCan	status Valid		PAGE 3/9

This electronic component has been designed and developed for usage in general electronic equipment only. This product is not authorized for use in equipment where a higher safety standard and reliability standard is especially required or where a failure of the product is reasonably expected to cause severe personal injury or death, unless the parties have executed an agreement specifically governing such use. Moreover Wirth Elektronik elSos GmbH & Co KG must be information network etc.. Worth Elektronik elSos GmbH & Co KG must be information network etc.. Worth Elektronik elSos GmbH & Co KG must be information network etc.. Worth Elektronik elSos GmbH & Co KG must be information network etc.. Worth Elektronik elSos GmbH & Co KG must be information network etc.. Worth Elektronik elSos GmbH & Co KG must be information network etc.. Worth Elektronik elSos GmbH & Co KG must be information network etc.. Worth Elektronik elSos GmbH & Co KG must be information network etc.. Worth Elektronik elSos GmbH & Co KG must be information network etc.. Worth Elektronik elSos GmbH & Co KG must be information network etc.. Worth Elektronik elSos GmbH & Co KG must be information network etc.. Worth Elektronik elSos GmbH & Co KG must be information network etc.. Worth Elektronik elSos GmbH & Co KG must be information network etc.. Worth Elektronik elSos GmbH & Co KG must be information network etc.. Worth Elektronik elSos GmbH & Co KG must be information network etc.. Worth Elektronik elSos GmbH & Co KG must be information network etc.. Worth Elektronik elSos GmbH & Co KG must be information network etc.. Worth Elektronik elSos GmbH & Co KG must be information network etc.. Worth Elektronik elSos GmbH & Co KG must be information network etc.. Worth Elektronik elSos GmbH & Co KG must be information network etc.. Worth Elektronik elSos GmbH & Co KG must be information network etc.. Worth Elektronik elSos GmbH & Co KG must be information network etc.. Worth Elektronik elSos GmbH & Co KG must be information network etc.. Worth Elektr





This electronic component has been designed and developed for usage in general electronic equipment only. This product is not authorized for use in equipment where a higher safety standard and reliability standard is especially required or where a failure of the product is reasonably expected to cause severe personal injury or death, unless the parties have executed an agreement specifically governing such use. Moreover Wurth Elektronik elSos GmbH & Co KG must be information intended for use in equipment where a higher safety standard and reliability standard and reliability standard is especially required or where a failure of the product is reasonably expected to cause severe personal injury or death, unless the parties have executed an agreement specifically governing such use. Moreover Wurth Elektronik elSos GmbH & Co KG must be information intended for use in equivalent is especially required or where a failure of the product is reasonably expected to cause severe personal injury or death, unless the parties have executed an agreement specifically governing such use. Moreover Wurth Elektronik elSos GmbH & Co KG must be information network etc.. Wurth Elektronik elSos GmbH & Co KG must be information intended to use is electronic component which is used in electrical circuits there adjust high standard is especially caused in the electronic component which is used in electrical circuits there are electrical circuits th



This electronic component has been designed and developed for usage in general electronic equipment only. This product is not authorized for use in equipment where a higher safety standard and reliability standard and rel

Classification Wave Soldering Profile:



---- max temperature procedure

Classification Wave Soldering Profile:

Profile Feature		Pb-Free Assembly	Sn-Pb Assembly
Preheat Temperature Min	T _{s min}	100 °C	100 °C
Preheat Temperature Typical	T _{s typical}	120 °C	120 °C
Preheat Temperature Max	T _{s max}	130 °C	130 °C
Preheat Time $\rm t_s$ from $\rm T_{smin}$ to $\rm T_{smax}$	t _s	70 seconds	70 seconds
Ramp-up Rate	ΔT	150 °C max.	150 °C max.
Peak Temperature	Т _р	250 °C - 260 °C	235 °C - 260 °C
Time of actual peak temperature	tp	max. 10 seconds max. 5 seconds each wave	max. 10 seconds max. 5 seconds each wave
Ramp-down Rate, Min		~ 2 K/ second	~ 2 K/ second
Ramp-down Rate, Typical		~ 3.5 K/ second	~ 3.5 K/ second
Ramp-down Rate, Max		~ 5 K/ second	~ 5 K/ second
Time 25 °C to 25 °C		4 minutes	4 minutes

refer to EN61760-1:2006

Refined REACH REACH RADGEN BUDGENLART REACH RADGEN WURTH ELEKTRONIK Würth Elektronik elSos GmbH & Co. KG EMC Rudichusz Mac Ejün-Sir. 1 74638 Waldenburg Yaddenburg		CHECKED	REVISION 001.001	DATE (YYYY-MM-DD) 2021-10-14	GENERAL TOLERANCE DIN ISO 2768-1m		PROJECTION METHOD		Ð-	
		DESCRIPTION	TL THT	Illuminate	d Rotary					
			Push Button S		utton Switch			ORDER CCODE 481RV12172100		
		Max-Eyth-Str. 1					4811	RV12172 ⁻	00	

This electronic component has been designed and developed for usage in general electronic equipment only. This product is not authorized for use in equipment where a higher safety standard and reliability standard and rel

Cautions and Warnings:

The following conditions apply to all goods within the product series of Illuminated switch of Würth Elektronik eiSos GmbH & Co. KG:

General:

- This mechanical component is designed and manufactured for use in general electronic equipment.
- Würth Elektronik must be asked for written approval (following the PPAP procedure) before incorporating the components into any
 equipment in fields such as military, aerospace, aviation, nuclear control, submarine, transportation (automotive control, train control,
 ship control), transportation signal, disaster prevention, medical, public information network, etc. where higher safety and reliability are
 especially required and/or if there is the possibility of direct damage or human injury.
- Mechanical components that will be used in safety-critical or high-reliability applications, should be pre-evaluated by the customer.
- The component is designed and manufactured to be used within the datasheet specified values. If the usage and operation conditions
 specified in the datasheet are not met, the component may be damaged or dissolved.
- Do not drop or impact the components, the components may be damaged.
- Prevent any damage or scratches on the switch, especially on the actuator.
- Würth Elektronik products are qualified according to international standards, which are listed in each product reliability report. Würth
 Elektronik does not warrant any customer qualified product characteristics beyond Würth Elektronik's specifications, for its validity and
 sustainability over time.
- The responsibility for the applicability of the customer specific products and use in a particular customer design is always within the authority of the customer. All technical specifications for standard products also apply to customer specific products.

Product specific:

Soldering:

- The solder profile must comply with the technical product specifications. All other profiles will void the warranty.
- All other soldering methods are at the customers' own risk.
- Please keep our switch at delivery original position before and during the soldering process.
- Design the right angle part with consideration of the wave soldering process so that the parts will not touch the soldering wave during the soldering process or protect the switch part with cover fixture. Melt of the switch might cause malfunction.

Cleaning and Washing:

If a series is washable, the general information section in the datasheet will contain the washability guidelines. Should there be no
information regarding washability, the product has not been constructed to withstand a washing process. Washing agents used during
the production to clean the customer application might damage or change the characteristics of the component, body, pins and/or
termination. Washing agents may have a negative effect on the long-term functionality of the product.

If the parts are washable, hermetic:

- Cleaning agents used to clean the customers' applications, may damage or change the characteristics of the component, body, pins and termination.
- Please do not immerse any washable products into water or cleaning agents or put them in locations exposed to water completely.
- Do not clean washable series immediately after soldering. The cleaning agent may be absorbed into the switch through respiration while the switch cools.
- Using a brush during the cleaning process could deform function relevant areas. Therefore, we do not recommend using a brush during the PCB cleaning process.

Potting and Coating:

If the product is potted in the customer application, the potting material might shrink or expand during and after hardening. Shrinking
could lead to an incomplete seal, allowing contaminants into the component. Expansion could damage the component. We recommend
a manual inspection after potting or coating to avoid these effects.

Storage Conditions:

- A storage of Würth Elektronik products for longer than 12 months is not recommended. Within other effects, the terminals may suffer degradation, resulting in bad solderability. Therefore, all products shall be used within the period of 12 months based on the day of shipment.
- · Do not expose the components into direct sunlight.
- The storage conditions in the original packaging are defined according to DIN EN 61760-2.
- For a moisture sensitive component, the storage condition in the original packaging is defined according to IPC/JEDEC-J-STD-033. It is
 also recommended to return the component to the original moisture proof bag and reseal the moisture proof bag again.
- The storage conditions stated in the original packaging apply to the storage time and not to the transportation time of the components.

Packaging:

 The packaging specifications apply only to purchase orders comprising whole packaging units. If the ordered quantity exceeds or is lower than the specified packaging unit, packaging in accordance with the packaging specifications cannot be ensured.

Handling:

- In the case a product requires particular handling precautions in addition to the general recommendations mentioned here below, these
 will appear on the product datasheet.
- Do not repeatedly operate the switch with excessive force. It may damage or deform the switch and may result in malfunction.
- · Violation of the technical product specifications, such as exceeding the nominal rated current, will void the warranty.
- The switch shall be set up in such a way that the actuator will operate in a straight vertical line. A decrease in the lifetime of the switch may result if the actuator is pressed off-center or from an angle. This might cause function errors or broken actuators.

COMPLIANT COMPLIANT FREE		CHECKED	REVISION 001.001	DATE (YYYY-MM-DD) 2021-10-14	general tolerance DIN ISO 2768-1m		PROJECTION METHOD	- -	
		DESCRIPTION	ті тнт	Illuminate	d Rotary				
ELE	WURTH ELEKTRONIK	Würth Elektronik eiSos GmbH & Co. KG EMC & Inductive Solutions Max-Eyth-Str. 1 74638 Waldenburg Germanv		Sutton S		a notal y	ORDER CODE	RV12172100	
	MORE THAN YOU EXPECT	eleminary Tel. +49 (0) 79 42 945 - 0 www.we-online.com elSos@we-online.com	size/type 20 x 20 mm			BUSINESS UNIT eiCan	status Valid		page 7/9

This electronic component has been designed and developed for usage in general electronic equipment only. This product is not authorized for use in equipment where a higher safety standard and reliability standard is especially required or where a failure of the product is reasonably expected to cause severe personal injury or death, unless the parties have executed an agreement specifically governing such use. Moreover Würth Elektronik elSos GmbH & Co KG must be informed on every electronic component which is used in entential tracium signal, advantine, transportation (automotive control, train control, ship control), train control, ship control, train control, train control, train control, ship control, train control, ship control, train control, trai

- In order to avoid malfunction of the switches, stacking of PCB's is not recommended.
- Certain optoelectronic component surfaces consist of soft material. Pressure on the top surface has to be handled carefully to prevent
 negative influence to the function and reliability of the optoelectronic components.
- ESD prevention methods need to be applied for manual handling and processing by machinery.
- Resistors for protection are obligatory.
- Our caps are designed with notches to avoid the fall out afterwards. The cap shall be vertically downwards inserted in the actuator. By hearing a crispy sound, the cap is latched. If the cap shall be removed, no sharp tools are recommended, since they can damage the switch or the cap.
- The accessory (e.g. cap) is not high temperature resistant material. Please assemble it after the soldering process.
- The temperature rise of the component must be taken into consideration. The operating temperature is comprised of ambient temperature and temperature rise of the component. The operating temperature of the component shall not exceed the maximum temperature specified.

Technical specification:

- The standard deliveries include values in the range and limitation as defined in the Electrical & Optical Properties specified in the datasheet.
- On each reel, only one bin is sorted and taped. The bin is defined on intensity, chromaticity coordinate or wavelength and forward voltage.
- In order to ensure highest availability, the reel binning of standard deliveries can vary. A single bin cannot be ordered. If a particular bin sorting is needed, contact us before placing your order to clarify the lead time, MOQ and pricing.

These cautions and warnings comply with the state of the scientific and technical knowledge and are believed to be accurate and reliable. However, no responsibility is assumed for inaccuracies or incompleteness.

RONS COMPLIANT COMPLIANT HALOGEN HALOGEN		CHECKED ELIN	REVISION 001.001	DATE (YYYY-MM-DD) 2021-10-14	GENERAL TOLERANCE DIN ISO 2768-1m		PROJECTION METHOD		€-	
		WS-RPTL THT Illuminated Rotary					-			
	WURTH ELEKTRONIK WORTH STANDARD		Push B	Button S	witch		ORDER CODE	RV12172	2100	
	MORE THAN YOU EXPECT	Germany Tel. +49 (0) 79 42 945 - 0 www.we-online.com elSos@we-online.com	size/type 20 x 20 mm			BUSINESS UNIT eiCan	status Valid		1	page 8/9

This electronic component has been designed and developed for usage in general electronic equipment only. This product is not authorized for use in equipment where a higher safety standard and reliability standard is especially required or where a failure of the product is not authorized for use in equipment where a higher safety standard and reliability standard is especially required or where a failure of the product is reasonably expected to cause severe personal injury or death, unless the parties have executed an agreement specifically governing such use. Moreover Würth Elektronik elSos GmbH & Co KG must be informed about the intent of such usage before the design-in stage. In addition, sufficient reliability evaluation checks for safety must be performed on every electronic component which is used in electrical circuits are reliability evaluation checks for safety must be performed on every electronic component which is used in electrical circuits are reliability for the reliability transportation signal, disaster prevention, medical, public information enterviewer description component which is used in electrical circuits are reliability for the reliability for

Important Notes

The following conditions apply to all goods within the product range of Würth Elektronik eiSos GmbH & Co. KG:

1. General Customer Responsibility

Some goods within the product range of Würth Elektronik eiSos GmbH & Co. KG contain statements regarding general suitability for certain application areas. These statements about suitability are based on our knowledge and experience of typical requirements concerning the areas, serve as general guidance and cannot be estimated as binding statements about the suitability for a customer application. The responsibility for the applicability and use in a particular customer design is always solely within the authority of the customer. Due to this fact it is up to the customer to evaluate, where appropriate to investigate and decide whether the device with the specific product characteristics described in the product specification is valid and suitable for the respective customer application or not.

2. Customer Responsibility related to Specific, in particular Safety-Relevant Applications

It has to be clearly pointed out that the possibility of a malfunction of electronic components or failure before the end of the usual lifetime cannot be completely eliminated in the current state of the art, even if the products are operated within the range of the specifications. In certain customer applications requiring a very high level of safety and especially in customer applications in which the malfunction or failure of an electronic component could endanger human life or health it must be ensured by most advanced technological aid of suitable design of the customer application that no injury or damage is caused to third parties in the event of malfunction or failure of an electronic component. Therefore, customer is cautioned to verify that data sheets are current before placing orders. The current data sheets can be downloaded at www.we-online.com.

3. Best Care and Attention

Any product-specific notes, cautions and warnings must be strictly observed. Any disregard will result in the loss of warranty.

4. Customer Support for Product Specifications

Some products within the product range may contain substances which are subject to restrictions in certain jurisdictions in order to serve specific technical requirements. Necessary information is available on request. In this case the field sales engineer or the internal sales person in charge should be contacted who will be happy to support in this matter.

5. Product R&D

Due to constant product improvement product specifications may change from time to time. As a standard reporting procedure of the Product Change Notification (PCN) according to the JEDEC-Standard inform about minor and major changes. In case of further queries regarding the PCN, the field sales engineer or the internal sales person in charge should be contacted. The basic responsibility of the customer as per Section 1 and 2 remains unaffected.

6. Product Life Cycle

Due to technical progress and economical evaluation we also reserve the right to discontinue production and delivery of products. As a standard reporting procedure of the Product Termination Notification (PTN) according to the JEDEC-Standard we will inform at an early stage about inevitable product discontinuance. According to this we cannot guarantee that all products within our product range will always be available. Therefore it needs to be verified with the field sales engineer or the internal sales person in charge about the current product availability expectancy before or when the product for application design-in disposal is considered. The approach named above does not apply in the case of individual agreements deviating from the foregoing for customer-specific products.

7. Property Rights

All the rights for contractual products produced by Würth Elektronik eiSos GmbH & Co. KG on the basis of ideas, development contracts as well as models or templates that are subject to copyright, patent or commercial protection supplied to the customer will remain with Würth Elektronik eiSos GmbH & Co. KG does not warrant or represent that any license, either expressed or implied, is granted under any patent right, copyright, mask work right, or other intellectual property right relating to any combination, application, or process in which Würth Elektronik eiSos GmbH & Co. KG components or services are used.

8. General Terms and Conditions

Unless otherwise agreed in individual contracts, all orders are subject to the current version of the "General Terms and Conditions of Würth Elektronik eiSos Group", last version available at www.we-online.com.

		CHECKED	REVISION 001.001	DATE (YYYY-MM-DD) 2021-10-14	GENERAL TOLERANCE DIN ISO 2768-1m		PROJECTION METHOD	_ -	
				Illuminate	d Rotary				
-//5	WÜRTH ELEKTRONIK KAZ-YH-SU 404 Suldenburg		Push E	Button S	witch		ORDER CODE	RV12172100	
	MORE THAN YOU EXPECT	Germany Tel. +49 (0) 79 42 945 - 0 www.we-online.com elSos@we-online.com	size/type 20 x 20 mm			BUSINESS UNIT eiCan	status Valid		PAGE 9/9

This electronic component has been designed and developed for usage in general electronic equipment only. This product is not authorized for use in equipment where a higher safety standard and reliability standard is especially required or where a failure of the product is reasonably expected to cause severe personal injury or death, unless the parties have executed an agreement specifically governing such use. Moreover Würth Elektronik elSos GmbH & Co KG must be informed on every electronic component which is used in entential tracium signal, advantine, transportation (automotive control, train control, ship control), train control, ship control, train control, train control, train control, ship control, train control, ship control, train control, trai