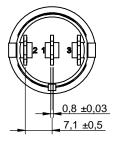
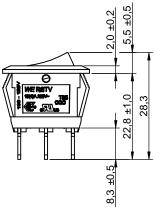
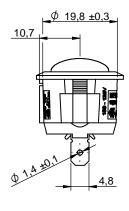
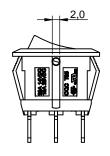
Dimensions: [mm]



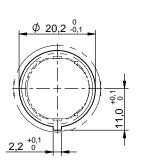




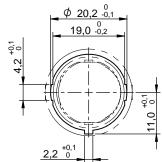




Recommended Hole Pattern: [mm]



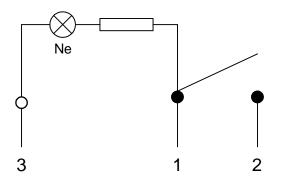
CHECKED



Scale - 1:1

PROJECTION

Schematic:



DATE (YYYY-MM-DD)

Scale - 1:1

Panel cutout: [mm]

| L (mm) | Panel Thickness (mm) |
|--------|-------------------------------|
| Ø20.2 | 1.5 mm refer to right cut out |
| Ø20.2 | 2.5 mm refer to left cut out |
| Ø20.2 | 3.0 mm refer to left cut out |

23,0 ±0,3





Würth Elektronik eiSos GmbH & Co. KG EMC & Inductive Solutions Max-Eyth-Str. 1 74638 Waldenburg Germany

Tel. +49 (0) 79 42 945 - 0 www.we-online.com eiSos@we-online.com

| | EvaL | 002.002 | 2024-11-06 | DIN ISO 2768-1m | | METHOD | \leftarrow | ⊕ - |
|--|---|---------|--------------|-----------------|---------------|--------|--------------|------------|
| | DESCRIPTION | | | 0.1//10) (| | | | |
| | | | nated for 11 | ` ' | | | | |
| | panel cut out Ø 20.2 mm, with 0.187" quick connect terminal Rocker switch | | | | 471NS03268540 | | | |
| | | | | | 4/1 | NSU32 | 68540 | |
| | SIZE/TYPE | | | BUSINESS UNIT | STATUS | | | PAGE |
| | Ø 23 mm | | | eiCan | Valid | | | 1/9 |

GENERAL TOLERANCE

Component Marking:

| Marking 1 | | | Marking 2 | | Marking 3 | |
|-----------|----------|-----------------|-----------|-----------|-----------|---------|
| 1st line | 100-125V | WE RSTV | 1st line | 20A 14VDC | 1st line | CQC T85 |
| 2nd line | | 10(4)A 250V~T85 | 2nd line | 10A 28VDC | 2nd line | ENEC UL |
| 3rd line | | UL, ENEC, CQC | | | | |

Dimensions:

| Properties | Value | Unit |
|---------------------|-------------------------------|------|
| Tab Thickness | 0.8 | mm |
| Tab Width | 4.8 | mm |
| Tab Hole Diameter | 1.4 | mm |
| General Information | According to IEC61210: 0.187" | |

Material Properties:

| Actuator Material | PC |
|------------------------------|-----------------|
| Actuator Flammability Rating | UL94 V-2 |
| Actuator Color | Red Transparent |
| Frame Material | PA66 |
| Frame Flammability Rating | UL94 V-2 |
| Frame Color | Black |
| Spring Material | Carbon Steel |
| Spring Holder Material | Copper Alloy |
| Moveable Contactor Material | Copper Alloy |
| Moveable Contactor Plating | Silver |
| Moveable Contact Material | Copper Alloy |
| Moveable Contact Plating | Silver |
| Stationary Contact Material | Copper Alloy |
| Stationary Contact Plating | Silver |
| Terminal Material | Copper Alloy |
| Terminal Plating | Silver |

Electrical Properties:

| Properties | | Test conditions | Value | Unit | Tol. |
|-----------------------------------|------------------|-----------------|-------|--------|------|
| Rated Current Resistive Load | I _R | 250 V (AC) | 10 | А | max. |
| Rated Current Motor Load | I _R | 250 V (AC) | 4 | А | max. |
| Inrush Current Motor Load | | 250 V (AC) | 24 | А | max. |
| Rated Current Resistive Load | I _R | 14 V (DC) | 20 | А | max. |
| Rated Current Resistive Load | I _R | 28 V (DC) | 10 | А | max. |
| Contact Resistance | R | | 50 | mΩ | max. |
| Insulation Resistance | R _{ISO} | 500 V (DC) | 100 | МΩ | min. |
| Withstanding Voltage Pin to Pin | | 1 min | 1500 | V (AC) | |
| Withstanding Voltage Pin to Frame | | 1 min | 3000 | V (AC) | |

refer to IEC 61058-1: 2016, IEC 61058-1-1: 2016

Mechanical Properties:

| Properties | Value | Unit | Tol. |
|-------------------|-------|--------|-------|
| Force (OFF to ON) | 750 | g | ±300g |
| Electrical Life | 10000 | Cycles | |
| Schematic | SPST | | |

General Information:

| Operating Temperature | 0 °C up to +85 °C |
|--|---------------------|
| Storage Conditions (in original packaging) | < 40 °C ; < 75 % rH |
| Moisture Sensitivity Level (MSL) | 1 |
| Ingress Protection Code | None |

Packaging Properties:

| | Packaging | Tray |
|--|----------------|------|
| | Packaging Unit | 100 |



Packaging Properties:

| Switch Position | Off |
|-----------------|-----|

Certification:

| RoHS Approval | Compliant [2011/65/EU&2015/863] | |
|--------------------|-------------------------------------|--|
| REACh Approval | Conform or declared [(EC)1907/2006] | |
| UL Approval | E483308 | |
| ENEC 15 Approval | ENEC-03145 | |
| CQC Approval | released | |
| Glow Wire Approval | GWEPT: 750 | |

Neon Lamp Color:

| Emitting Color | Red |
|----------------|-----|
| | |

Neon Lamp Electrical & Optical Properties:

| Properties | | Test conditions | Value | Unit |
|-------------------|---|-----------------|-------|--------|
| Current | 1 | 110 V(AC) | 1.5 | mA |
| Series Resistance | | | 33000 | Ω |
| Voltage | | | 110 | V (AC) |





Würth Elektronik eiSos GmbH & Co. KG EMC & Inductive Solutions Max-Eyth-Str. 1 74638 Waldenburg

CHECKED

REVISION

Tel. +49 (0) 79 42 945 - 0 www.we-online.com eiSos@we-online.com

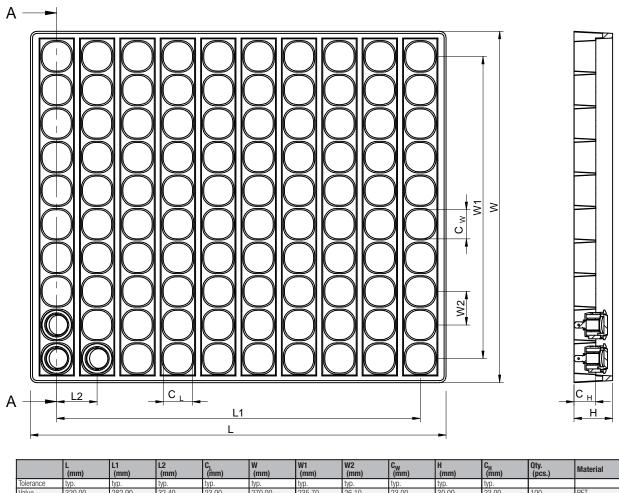
| | EvaL | 002.002 | 2024-11-06 | DIN ISO 2768-1m | | METHOD _ | | ⊕)- |
|---|-------------|---------|------------|-----------------|---------------|----------|--|------|
| | DESCRIPTION | | - | - | | - | | |
| WS-RSTV Illuminated for 110 V(AC) for panel cut out Ø 20.2 mm, with 0.187" quick connect terminal Rocker switch | | | | | | | | |
| | | | | | ORDER CODE | | | |
| | | | | | 471NS03268540 | | | |
| l | SIZE/TYPE | | | BUSINESS UNIT | STATUS | | | PAGE |
| | Ø 23 mm | | | eiCan | Valid | | | 3/9 |
| | | | | l | I | | | |

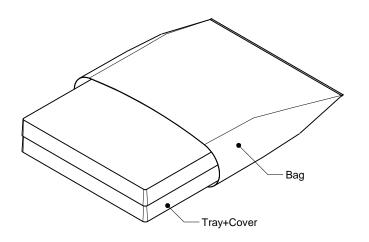
GENERAL TOLERANCE

PROJECTION METHOD

DATE (YYYY-MM-DD)

Packaging Specification - Tray: [mm]





GENERAL TOLERANCE

BUSINESS UNIT

eiCan

DIN ISO 2768-1m

PROJECTION METHOD

471NS03268540

PAGE

4/9

STATUS

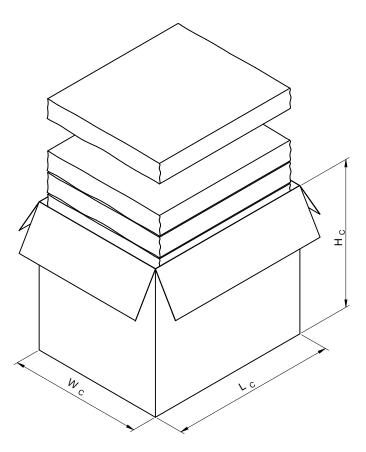
Valid



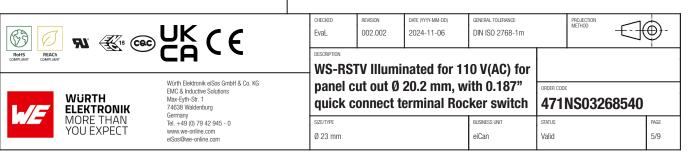
eiSos@we-online.com

Ø 23 mm

Packaging Specification - Tray and Carton: [mm]



| | L _{IC} (mm) | W _{IC} (mm) | H _{IC} (mm) | No. of Tray (pcs.) | Qty. (pcs.) | Material |
|-----------|----------------------|----------------------|----------------------|-----------------------|----------------|----------|
| Tolerance | typ. | typ. | typ. | | | |
| Value | 290.00 | 360.00 | 320.00 | 10 | 1000 | Paper |



Further information

Component Libraries:



3D_471NS03268540



Altium_WS-RSTV (24e)



Downloads_CADENCE_WS-RSTV (24e)



Eagle_WS-RSTV (24e)



IGS_471NS03268540



STP_471NS03268540

Free Sample Order:

Order free samples of this article directly here!

Tutorials:

Precaution Guide (PDF)





Würth Elektronik eiSos GmbH & Co. KG EMC & Inductive Solutions Max-Eyth-Str. 1 74638 Waldenburg Germany Tel. +49 (0) 79 42 945 - 0

www.we-online.com eiSos@we-online.com

| WS-RS1 | | | | |
|-------------|---------|------------|-------------------|-------------|
| DESCRIPTION | | | | |
| LVUL | 002.002 | 2024 11 00 | DIN 100 2700 1111 | |
| EvaL | 002.002 | 2024-11-06 | DIN ISO 2768-1m | IIIL II IOD |

GENERAL TOLERANCE

panel cut out Ø 20.2 mm, with 0.187" quick connect terminal Rocker switch

DATE (YYYY-MM-DD)

CHECKED

REVISION

471NS03268540

PAGE

6/9

PROJECTION METHOD

SIZE/TYPE BUSINESS UNIT STATUS Ø 23 mm eiCan Valid

Cautions and Warnings:

The following conditions apply to all goods within the product series of WS-RSTV of Würth Elektronik eiSos GmbH & Co. KG:

General:

- This mechanical component is designed and manufactured for use in general electronic equipment.
- Würth Elektronik must be asked for written approval (following the PPAP procedure) before incorporating the components into any
 equipment in fields such as military, aerospace, aviation, nuclear control, submarine, transportation (automotive control, train control,
 ship control), transportation signal, disaster prevention, medical, public information network, etc. where higher safety and reliability are
 especially required and/or if there is the possibility of direct damage or human injury.
- Mechanical components that will be used in safety-critical or high-reliability applications, should be pre-evaluated by the customer.
- The component is designed and manufactured to be used within the datasheet specified values. If the usage and operation conditions
 specified in the datasheet are not met, the component may be damaged or dissolved.
- Do not drop or impact the components, the component may flake apart.
- Prevent any damage or scratches on the switch, especially on the actuator.
- Würth Elektronik products are qualified according to international standards, which are listed in each product reliability report. Würth
 Elektronik does not warrant any customer qualified product characteristics beyond Würth Elektroniks' specifications, for its validity and
 sustainability over time.
- The responsibility for the applicability of the customer specific products and use in a particular customer design is always within the
 authority of the customer. All technical specifications for standard products also apply to customer specific products.

Product Specific:

Soldering

- The solder profile must comply with the technical product specifications. All other profiles will void the warranty.
- Hand soldering max. 350°C for 5 sec max...
- All other soldering methods are at the customers' own risk.
- Please keep our switch at delivery original position before and during the soldering process.
- Design the right angle part with consideration of the wave soldering process so that the parts will not touch the soldering wave during the soldering process or protect the switch part with cover fixture. Melting of the switch might cause malfunction.

Cleaning and Washing:

If a series is washable, the general information section in the datasheet will contain the washability guidelines. Should there be no
information regarding washability, the product has not been constructed to withstand a washing process. Washing agents used during
the production to clean the customer application might damage or change the characteristics of the component, body, pins and/or
termination. Washing agents may have a negative effect on the long-term functionality of the product.

If the parts are washable, hermetic:

- Cleaning agents that are used to clean the customer applications may damage or change the characteristics of the component, body, pins and termination.
- Please do not immerse any washable products into water or cleaning agents or put them in locations exposed to water completely.
- Do not clean washable series immediately after soldering. The cleaning agent may be absorbed into the switch through respiration while
 the switch cools.
- Please do not press actuator or change status /position during the cleaning and washing process.
- Using a brush during the cleaning process may deform function relevant areas. Therefore, we do not recommend using a brush during
 the PCB cleaning process.

If the parts are not washable:

- Parts are not constructed for washing. Washing may cause malfunctions.
- When cleaning by hand (brushing), to avoid malfunction, do not use excessive force on switch. Excessive force can deform function relevant areas.

Potting and Coating:

If the product is potted in the customer application, the potting material may shrink or expand during and after hardening. Shrinking
could lead to an incomplete seal, allowing contaminants into the body, pins or termination. Expansion could damage the components.

We recommend a manual inspection after potting or coating to avoid these effects

Storage Conditions:

- A storage of Würth Elektronik products for longer than 12 months is not recommended. Within other effects, the terminals may suffer
 degradation, resulting in bad solderability. Therefore, all products shall be used within the period of 12 months based on the day of
 shipment.
- Do not expose the components into direct sunlight.
- The storage conditions in the original packaging are defined according to DIN EN 61760-2.
- For a moisture sensitive component, the storage condition in the original packaging is defined according to IPC/JEDEC-J-STD-033. It is
 also recommended to return the component to the original moisture proof bag and reseal the moisture proof bag again.
- The storage conditions stated in the original packaging apply to the storage time and not to the transportation time of the components.

Packaging:

 The packaging specifications apply only to purchase orders comprising whole packaging units. If the ordered quantity exceeds or is lower than the specified packaging unit, packaging in accordance with the packaging specifications cannot be ensured.



Handling:

Please refer to the pre-caution guide

These cautions and warnings comply with the state of the scientific and technical knowledge and are believed to be accurate and reliable. However, no responsibility is assumed for inaccuracies or incompleteness.





Würth Elektronik eiSos GmbH & Co. KG EMC & Inductive Solutions Max-Eyth-Str. 1 74638 Waldenburg Germany Tel. +49 (0) 79 42 945 - 0 www.we-online.com eiSos@we-online.com CHECKED

REVISION

EVAL 002.002 2024-11-06 DIN ISO 2768-1m

DESCRIPTION

WS-RSTV Illuminated for 110 V(AC) for panel cut out Ø 20.2 mm, with 0.187" quick connect terminal Rocker switch

SZETTYPE

Ø 23 mm

DIN ISO 2768-1m

ORDER CODE

471 NSO 3268540

GENERAL TOLERANCE

PROJECTION METHOD

PAGE

8/9

DATE (YYYY-MM-DD)

Important Notes

The following conditions apply to all goods within the product range of Würth Elektronik eiSos GmbH & Co. KG:

1. General Customer Responsibility

Some goods within the product range of Würth Elektronik eiSos GmbH & Co. KG contain statements regarding general suitability for certain application areas. These statements about suitability are based on our knowledge and experience of typical requirements concerning the areas, serve as general guidance and cannot be estimated as binding statements about the suitability for a customer application. The responsibility for the applicability and use in a particular customer design is always solely within the authority of the customer. Due to this fact it is up to the customer to evaluate, where appropriate to investigate and decide whether the device with the specific product characteristics described in the product specification is valid and suitable for the respective customer application or not.

2. Customer Responsibility related to Specific, in particular Safety-Relevant Applications

It has to be clearly pointed out that the possibility of a malfunction of electronic components or failure before the end of the usual lifetime cannot be completely eliminated in the current state of the art, even if the products are operated within the range of the specifications. In certain customer applications requiring a very high level of safety and especially in customer applications in which the malfunction or failure of an electronic component could endanger human life or health it must be ensured by most advanced technological aid of suitable design of the customer application that no injury or damage is caused to third parties in the event of malfunction or failure of an electronic component. Therefore, customer is cautioned to verify that data sheets are current before placing orders. The current data sheets can be downloaded at www.we-online.com.

3. Best Care and Attention

Any product-specific notes, cautions and warnings must be strictly observed. Any disregard will result in the loss of warranty.

4. Customer Support for Product Specifications

Some products within the product range may contain substances which are subject to restrictions in certain jurisdictions in order to serve specific technical requirements. Necessary information is available on request. In this case the field sales engineer or the internal sales person in charge should be contacted who will be happy to support in this matter.

5. Product R&D

Due to constant product improvement product specifications may change from time to time. As a standard reporting procedure of the Product Change Notification (PCN) according to the JEDEC-Standard inform about minor and major changes. In case of further queries regarding the PCN, the field sales engineer or the internal sales person in charge should be contacted. The basic responsibility of the customer as per Section 1 and 2 remains unaffected.

6. Product Life Cycle

Due to technical progress and economical evaluation we also reserve the right to discontinue production and delivery of products. As a standard reporting procedure of the Product Termination Notification (PTN) according to the JEDEC-Standard we will inform at an early stage about inevitable product discontinuance. According to this we cannot guarantee that all products within our product range will always be available. Therefore it needs to be verified with the field sales engineer or the internal sales person in charge about the current product availability expectancy before or when the product for application design-in disposal is considered. The approach named above does not apply in the case of individual agreements deviating from the foregoing for customer-specific products.

7. Property Rights

All the rights for contractual products produced by Würth Elektronik eiSos GmbH & Co. KG on the basis of ideas, development contracts as well as models or templates that are subject to copyright, patent or commercial protection supplied to the customer will remain with Würth Elektronik eiSos GmbH & Co. KG does not warrant or represent that any license, either expressed or implied, is granted under any patent right, copyright, mask work right, or other intellectual property right relating to any combination, application, or process in which Würth Elektronik eiSos GmbH & Co. KG components or services are used.

8. General Terms and Conditions

Unless otherwise agreed in individual contracts, all orders are subject to the current version of the "General Terms and Conditions of Würth Elektronik eiSos Group", last version available at www.we-online.com.

