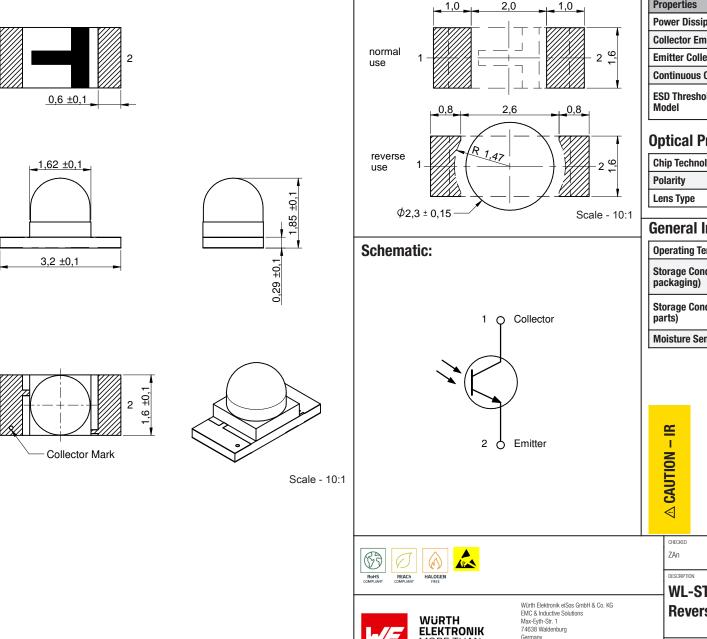
Dimensions: [mm]

1



Absolute Maximum Ratings (Ambient Temperature 25°C):

Properties		Value	Unit
Power Dissipation	P _{Diss}	150	mW
Collector Emitter Voltage	V _{CE}	30	V
Emitter Collector Voltage	V _{EC}	5	V
Continuous Collector Current	Ι _C	20	mA
ESD Threshold/ Human Body Model	V _{ESD HBM}	2000	V

Optical Properties:

2 9	Chip Technology		Si			
	Polarity	N	IPN phototrans	sistor		
	Lens Type		Black			
Scale - 10:1	General Information:					
	Operating Temperature	-4	40 °C up to +8	35 °C		
	Storage Conditions (in original packaging)	< '	40 °C;< 90	% RH		
	Storage Conditions (for single parts)	-4(-40 °C up to +100 °C			
	Moisture Sensitivity Level (MSL)		3			
		IR LEDs emit high in	itensity IR ligh	t.		
	CAUTION - IR	 IR LEDs emit high in Do not look directly This can be harmful Wear protective eye Please follow safety IEC 60825-1 and IE Keep out of reach of Avoid direct eye and 	into the LED c to your eyes. wear. precautions g C 62471. f children.	during operation. given in		
	NI - Vieto Kalina Orecked Revision ZAn 001.003	Do not look directly This can be harmful Wear protective eye Please follow safety IEC 60825-1 and IE Keep out of reach of Avoid direct eye and GENERAL TOLERANCE	into the LED c to your eyes. wear. precautions <u>c</u> C 62471. f children. I skin exposu	Juring operation. given in ure to LED!		
	CHECKED REVISION DATE (YYYY-MI	Do not look directly This can be harmful Wear protective eye Please follow safety IEC 60825-1 and IE Keep out of reach of Avoid direct eye and GENERAL TOLERANCE	into the LED c to your eyes. wear. precautions c C 62471. f children. I skin exposu	Juring operation. given in ure to LED!	Þ.—	
	CHECKED REVISION DATE (YYYYAM ZAn 001.003 2024-05- DESCRIPTION	Do not look directly This can be harmful Wear protective eye Please follow safety IEC 60825-1 and IE Keep out of reach of Avoid direct eye and ID IN ISO 2768-1m	into the LED c to your eyes. wear. precautions c C 62471. f children. I skin exposu	Juring operation. given in ure to LED!	Þ.—	
nik eiSos GmbH & Co. KG ive Solutions 1 nburg	CHECKED REVISION DATE (YYY-MA ZAn 001.003 2024-05-	Do not look directly This can be harmful Wear protective eye Please follow safety IEC 60825-1 and IE Keep out of reach of Avoid direct eye and DIN ISO 2768-1m Otransistor	Into the LED c to your eyes. wear. precautions c C 62471. f children. I skin expose METH ORDER CODE	Juring operation. given in ure to LED!		
ive Solutions 1	CHECKED REVISION DATE (MYY-MA ZAn 001.003 2024-05- DESCRIPTION WL-STRB SMT Phot	Do not look directly This can be harmful Wear protective eye Please follow safety IEC 60825-1 and IE Keep out of reach of Avoid direct eye and DIN ISO 2768-1m Otransistor	Into the LED c to your eyes. wear. precautions c C 62471. f children. I skin expose METH ORDER CODE	during operation. given in ure to LED!	-	

This electronic component has been designed and developed for usage in general electronic equipment only. This product is not authorized for use in equipment where a higher safety standard and reliability standard and rel

MORE THAN YOU EXPECT

Recommended Land Pattern: [mm]

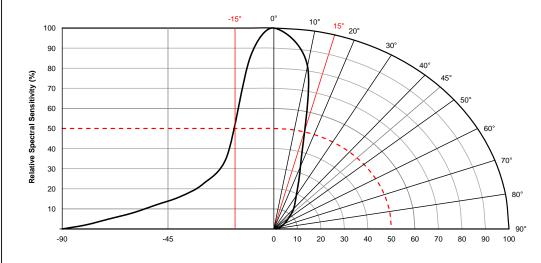
Electrical & Optical Properties:

Properties		Test conditions		Value		Unit
rioperues		Test conditions	min.	typ.	max.	
Wavelength of Peak Sensitivity	λ _{Peak}			940		nm
Range of Spectral Bandwidth	λ		700		1100	nm
Collector Current	I _{CE.P}	$\begin{array}{l} V_{CE}=5 \ V\\ Ee=1 \ mW/cm^2\\ \lambda=940 \ nm \end{array}$	0.6	4.4		mA
Collector-Emitter Dark Current	I _{CEO.Dark}	$V_{CE} = 20 V$ Ee = 0 mW/cm ²			100	nA
Viewing Angle Phi 0°	2θ _{50%}			30		0

Certification:

RoHS Approval	Conform [IEC 61249-2-21]			
REACh Approval	Conform [JEDEC JS709B]			
Halogen Free Compliant [2011/65/EU&2015/863]				
Halogen Free	Conform or declared [(EC)1907/2006]			

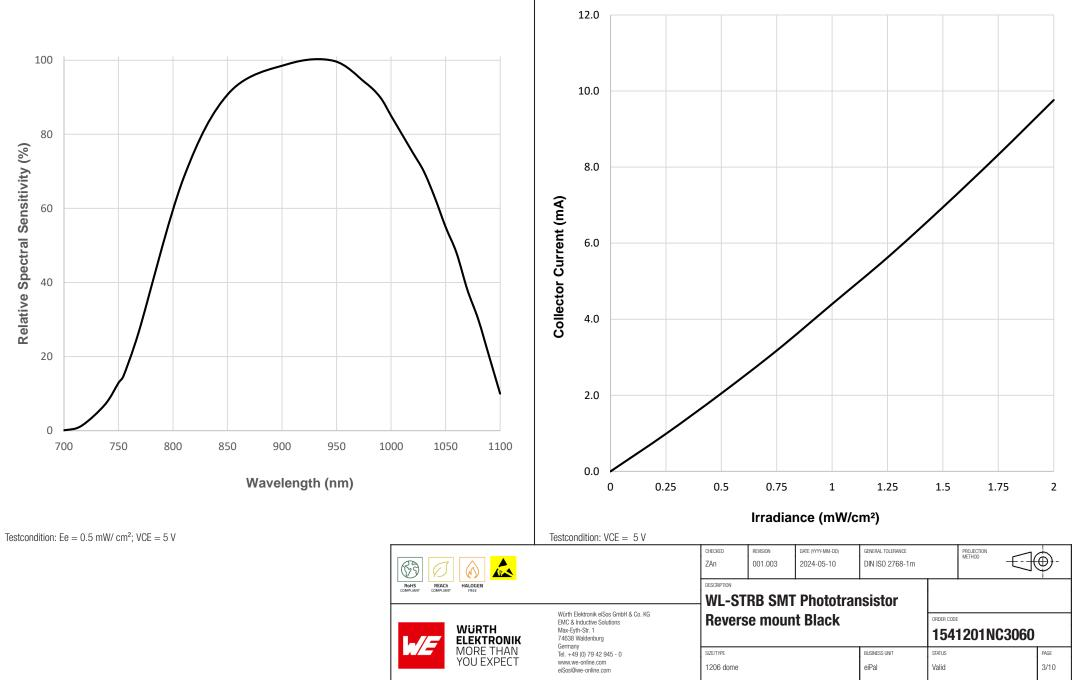
Viewing Angle:



	RONS COMPLIANT COMPLIANT REACT. REACT		CHECKED ZAn	REVISION 001.003	DATE (YYYY-MM-DD) 2024-05-10	general tolerance DIN ISO 2768-1m		PROJECTION METHOD	$-\bigcirc$) -
			WL-STRB SMT Phototransistor							
		EMC & Inductive Solutions Max-Eyth-Str. 1 74638 Waldenburg	Reverse mount Black					ORDER CODE 1541201NC3060		
	MORE THAN YOU EXPECT	Germany Tel. +49 (0) 79 42 945 - 0 www.we-online.com eiSos@we-online.com	size/type 1206 dome			BUSINESS UNIT eiPal	status Valid			PAGE 2/10

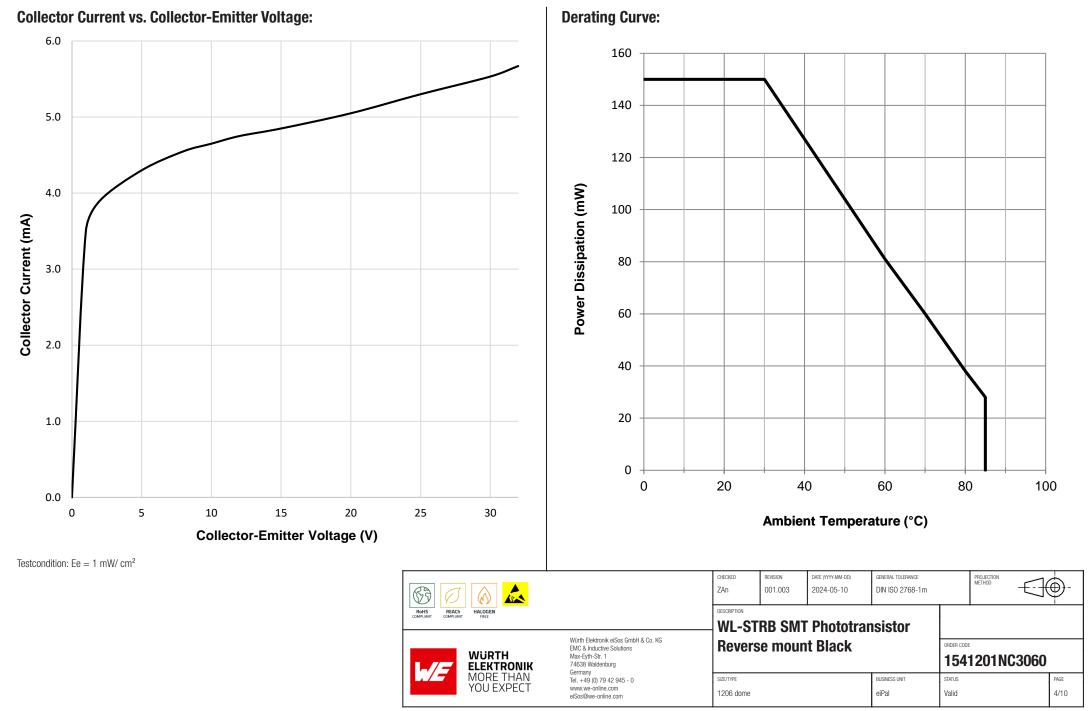
This electronic component has been designed and developed for usage in general electronic equipment only. This product is not authorized for use in equipment where a higher safety standard and reliability standard is especially required or where a failure of the product is not authorized for use in equipment where a higher safety standard and reliability standard is especially required or where a failure of the product is reasonably expected to cause severe personal injury or death, unless the parties have executed an agreement specifically governing such use. Moreover Würth Elektronik elSos GmbH & Co KG must be informed about the intent of such usage before the design-in stage. In addition, sufficient reliability evaluation checks for safety must be performed on every electronic component which is used in electronic advicus the runterioa circuits that must control such usage before the design-in stage. In addition, sufficient reliability evaluation checks for safety must be performed on every electronic component which is used in electronic advicus that must and require high safety and reliability an

Spectral Sensitivity:

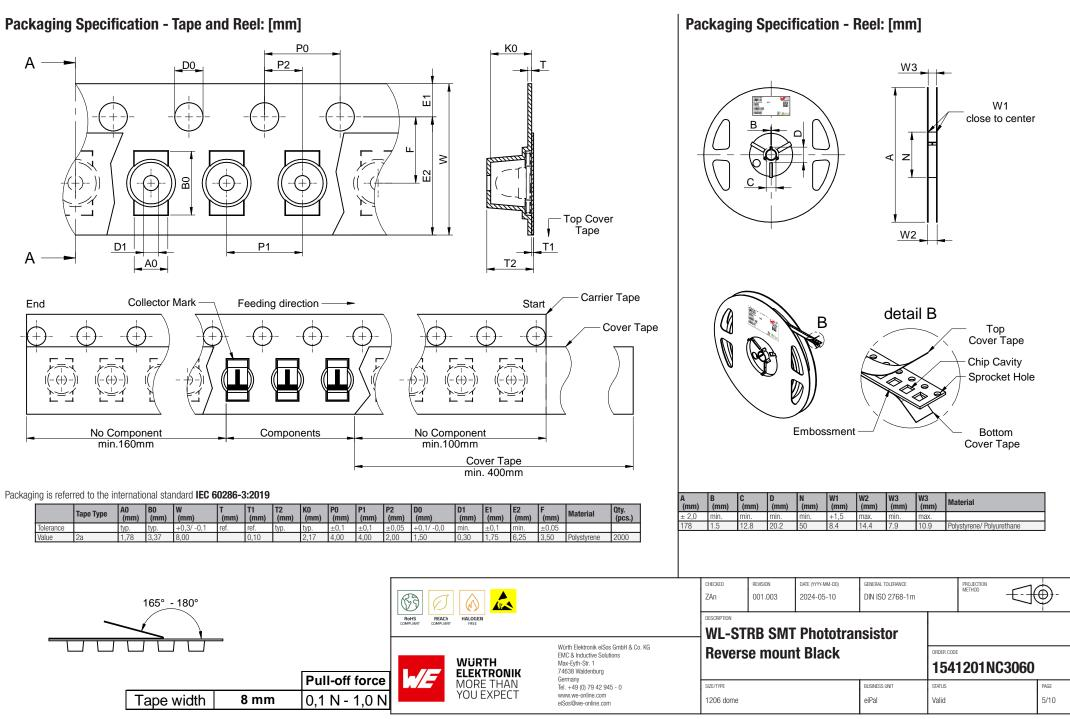


Collector Current vs. Irradiance:

This electronic component has been designed and developed for usage in general electronic equipment only. This product is not authorized for use in equipment where a higher safety standard and reliability standard and reliability standard is especially required or where a failure of the product is reasonably expected to cause severe personal injury or death, unless the parties have executed an agreement specifically governing such use. Moreover Würth Elektronik elSos GmbH & Co KG must be informed about the intent of such usage before the design-in stage. In addition, sufficient reliability evaluation checks for safety must be performed on every electronic component which is used in electricial circuits that reliability and reliability functions or performance.



This electronic component has been designed and developed for usage in general electronic equipment only. This product is not authorized for use in equipment where a higher safety standard and reliability standard and reliability standard is especially required or where a failure of the product is reasonably expected to cause severe personal injury or death, unless the parties have executed an agreement specifically governing such use. Moreover Würth Elektronik elSos GmbH & Co KG must be informed about the intent of such usage before the design-in stage. In addition, sufficient reliability evaluation checks for safety must be performed on every electronic component which is used in electricial circuits that reliability and reliability functions or performance.



This electronic component has been designed and developed for usage in general electronic equipment only. This product is not authorized for use in equipment where a higher safety standard and reliability standard and reliability standard is especially required or where a failure of the product is reasonably expected to cause severe personal injury or death, unless the parties have executed an agreement specifically governing such use. Moreover Würth Elektronik elSos GmbH & Co KG must be informed about the intent of such usage before the design-in stage. In addition, sufficient reliability evaluation checks for safety must be performed on every electronic component which is used in electricial circuits that reliability and reliability functions or performance.

Classification Reflow Profile for SMT components:



Classification Reflow Soldering Profile:

Profile Feature		Value
Preheat Temperature Min	T _{s min}	150 °C
Preheat Temperature Max T _{s max}		200 °C
Preheat Time $\rm t_s$ from $\rm T_{smin}$ to $\rm T_{smax}$	t _s	max. 60 - 120 seconds
Ramp-up Rate (T _L to T _P)		3 °C/ second max.
Liquidous Temperature	TL	217 °C
Time \mathbf{t}_{L} maintained above \mathbf{T}_{L}	tL	max. 60 seconds
Peak package body temperature	Т _р	$T_p \leq T_c$, see Table below
Time within 5°C of actual peak temperature	t p	max. 10 seconds
Ramp-down Rate (T _P to T _L)		6 °C/ second max.
Time 25°C to peak temperature		max. 220 seconds

refer to IPC/ JEDEC J-STD-020E

Package Classification Reflow Temperature (T_c):

Properties	Volume mm ³ <350	Volume mm ³ 350-2000	Volume mm ³ >2000					
PB-Free Assembly Package Thickness < 1.6 mm	260 °C	260 °C	260 °C					
PB-Free Assembly Package Thickness 1.6 mm - 2.5 mm	260 °C	250 °C	245 °C					
PB-Free Assembly Package Thickness > 2.5 mm	250 °C	245 °C	245 °C					
Applied cycles	2 cycles max.							

refer to IPC/ JEDEC J-STD-020E

	B			ZAn	REVISION 001.003	DATE (YYYY-MM-DD) 2024-05-10	GENERAL TOLERANCE DIN ISO 2768-1m		METHOD	
	Rens Relation Relatio		WL-STRB SMT Phototransistor					•		
			EMC & Inductive Solutions Max-Eyth-Str. 1	Reverse mount Black					ORDER CODE 1541201NC3060	
		MORE THAN YOU EXPECT	einnany Tel. +49 (0) 79 42 945 - 0 www.we-online.com eiSos@we-online.com	size/TYPE 1206 dome			BUSINESS UNIT eiPal	status Valid		PAGE 6/10

This electronic component has been designed and developed for usage in general electronic equipment only. This product is not authorized for use in equipment where a higher safety standard and reliability standard and rel

Further information

Component Libraries:

 Download_3D_1541201NC3060

 Altium_WL-STRB (22b)

 Downloads_CADENCE_WL-STRB (22a)

Eagle_WL-STRB (22a)

Download_IGS_1541201NC3060

Download_STP_1541201NC3060

Free Sample Order:

Order free samples of this article directly here!

Tutorials:

- Infrared LEDs and photodetectors at glace (PDF)
- LED Application Guide Learn more about handling, storage and much more (PDF)
- Learn more about the infrared product portfolio and possible applications (PDF)

REDEXPERT:

Find the right detector with REDEXPERT!

Revis COMPLIANT REACT HALOGEN FREE Würth Elektronik elSos GmbH & Co. KG EMC & Inductive Solutions		-	TRB SMT se mour	r Phototra nt Black	nsistor	ORDER CODE			
w/E	WÜRTH ELEKTRONIK MORE THAN YOU EXPECT	Max-Eyth-Str. 1 74638 Waldenburg Germany Telt. +49 (0) 79 42 945 - 0 www.we-online.com elSos@we-online.com	size/TYPE 1206 dome			BUSINESS UNIT eiPal	154 STATUS Valid	1201NC	PAGE 7/10

This electronic component has been designed and developed for usage in general electronic equipment only. This product is not authorized for use in equipment where a higher safety standard and reliability standard and reliability standard is especially required or where a failure of the product is reasonably expected to cause severe personal injury or death, unless the parties have executed an agreement specifically governing such use. Moreover Würth Elektronik elSos GmbH & Co KG must be informed about the intent of such usage before the design-in stage. In addition, sufficient reliability evaluation checks for safety must be performed on every electronic component which is used in electricia circuits that require high astept and reliability intended on use in equipment. Wurth Elektronik elSos GmbH & Co KG must be informed about the intent of such usage before the design-in stage. In addition, sufficient reliability evaluation checks for safety must be performed on every electronic component which is used in electricia circuits that require high astept and reliability intended on user and reliability and reliability intended on user and reliability and reliability intended on user and reliability intended on user and reliability intended about the intent of such usage before the design-in stage. In addition, sufficient reliability and reliability intended on user and reliability and reliability intended on user and reliability and reliability intended on user and reliability and reliability intended on user and reliability and re

Cautions and Warnings:

The following conditions apply to all goods within the product series of Optoelectronic Components of Würth Elektronik eiSos GmbH & Co. KG:

General:

- This optoelectronic component is designed and manufactured for use in general electronic equipment.
- Würth Elektronik must be asked for written approval (following the PPAP procedure) before incorporating the components into any
 equipment in fields such as military, aerospace, aviation, nuclear control, submarine, transportation (automotive control, train control,
 ship control), transportation signal, disaster prevention, medical, public information network, etc. where higher safety and reliability are
 especially required and/or if there is the possibility of direct damage or human injury.
- Optoelectronic components that will be used in safety-critical or high-reliability applications, should be pre-evaluated by the customer.
- The optoelectronic component is designed and manufactured to be used within the datasheet specified values. If the usage and operation conditions specified in the datasheet are not met, the wire insulation may be damaged or dissolved.
- Do not drop or impact the components, the component may be damaged.
- Würth Elektronik products are qualified according to international standards, which are listed in each product reliability report. Würth Elektronik does not warrant any customer qualified product characteristics beyond Würth Elektroniks' specifications, for its validity and sustainability over time.
- The responsibility for the applicability of the customer specific products and use in a particular customer design is always within the authority of the customer. All technical specifications for standard products also apply to customer specific products.
- Unless Würth Elektroik has given its express consent, the customer is under no circumstances entitled to reverse engineer, disassemble
 or otherwise attempt to extract knowledge or design information from the optoelectronic component.

Product specific:

Soldering:

- The solder profile must comply with the technical product specifications. All other profiles will void the warranty.
- All other soldering methods are at the customers' own risk.
- The soldering pad pattern shown above is a general recommendation for the easy assembly of the optoelectronic component. If a high
 degree of precision is required for the selected application (i.e. high density assembly), the customer must ensure that the soldering pad
 pattern is optimized accordingly.

Cleaning and Washing:

Washing agents used during the production to clean the customer application might damage or change the characteristics of the
optoelectronic component body, marking or plating. Washing agents may have a negative effect on the long-term functionality of the
product.

• Using a brush during the cleaning process may break the optoelectronic component body. Therefore, we do not recommend using a brush during the PCB cleaning process.

Potting:

If the product is potted in the customer application, the potting material might shrink or expand during and after hardening. Shrinking
could lead to an incomplete seal, allowing contaminants into the optoelectronic component body, pins or termination. Expansion could
damage the components. We recommend a manual inspection after potting to avoid these effects.

Storage Conditions:

- A storage of Würth Elektronik products for longer than 12 months is not recommended. Within other effects, the terminals may suffer degradation, resulting in bad solderability. Therefore, all products shall be used within the period of 12 months based on the day of shipment.
- Do not expose the optoelectronic component to direct sunlight.
- The storage conditions in the original packaging are defined according to DIN EN 61760-2.
- For a moisture sensitive component, the storage condition in the original packaging is defined according to IPC/JEDEC-J-STD-033. It is
 also recommended to return the optoelectronic component to the original moisture proof bag and reseal the moisture proof bag again.
- The storage conditions stated in the original packaging apply to the storage time and not to the transportation time of the components.

Handling:

- Violation of the technical product specifications such as exceeding the nominal rated current, will void the warranty.
- The product design may influence the automatic optical inspection.
- Certain optoelectronic component surfaces consist of soft material. Pressure on the top surface has to be handled carefully to prevent
 negative influence to the function and reliability of the optoelectronic components.
- ESD prevention methods need to be applied for manual handling and processing by machinery.
- Resistors for protection are obligatory.
- Luminaires in operation may harm human vision or skin on a photo-biological level. Therefore direct light impact shall be avoided.
- In addition to optoelectronic components testing, products incorporating these devices have to comply with the safety precautions given in IEC 60825-1, IEC 62471 and IEC 62778.
- Please be aware that Products provided in bulk packaging may get bent and might lead to derivations from the mechanical
 manufacturing tolerances mentioned in our datasheet, which is not considered to be a material defect.

Technical specification:

- The typical and/or calculated values and graphics of technical parameters can only reflect statistical figures. The actual parameters of
 each single product, may differ from the typical and/or calculated values or the typical characteristic line.
- In the characteristics curves, all values given in dotted lines may show a higher deviation than the paramters mentioned above.
- On each reel, only one bin is sorted and taped. The bin is defined by the photocurrent.

		CHECKED ZAn	REVISION 001.003	DATE (YYYY-MM-DD) 2024-05-10	general tolerance DIN ISO 2768-1m			-@f
ROHS REACH HALOGEN COMPLIANT COMPLIANT FREE			RB SMT		-			
	Würth Elektronik eiSos GmbH & Co. KG EMC & Inductive Solutions Max-Eyth-Sir. 1 74638 Waldenburg Germany	Revers	se moun	t Black		ORDER CODE	1201NC306	0
MORE THAN YOU EXPECT	eimany Tel. +49 (0) 79 42 945 - 0 www.we-online.com eiSos@we-online.com	size/TYPE 1206 dome			BUSINESS UNIT eiPal	status Valid		PAGE 8/10

This electronic component has been designed and developed for usage in general electronic equipment only. This product is not authorized for use in equipment where a higher safety standard and reliability standard and rel

In order to ensure highest availability, the reel binning of standard deliveries can vary. A single bin cannot be ordered. Please contact us
in advance, if you need a particular bin sorting before placing your order.

These cautions and warnings comply with the state of the scientific and technical knowledge and are believed to be accurate and reliable. However, no responsibility is assumed for inaccuracies or incompleteness.

The customer has the sole responsibility to ensure that he uses the latest version of this datasheet, which is available on Würth Elektronik's homepage. Unless otherwise agreed in writing (i.e. customer specific specification), changes to the content of this datasheet may occur without notice, provided that the changes do not have a significant effect on the usability of the optoelectronic components.

	West Fickness and a contract of the contract o		CHECKED ZAn	REVISION 001.003	DATE (YYYY-MM-DD) 2024-05-10	GENERAL TOLERANCE DIN ISO 2768-1m		PROJECTION METHOD	₩ -	
			DESCRIPTION	RB SM1	Phototra	isistor		-		
		Wurth Elektronik elšos GmbH & Co. KG EMC & Inductive Solutions Max-Eyth-Str. 1 74638 Waldenburg Germany	Reverse mount Black					ORDER CODE 1541201NC3060		
	MORE THAN YOU EXPECT	Tel 49 (0) 79 42 945 - 0 www.we-online.com elSos@we-online.com	size/type 1206 dome			BUSINESS UNIT eiPal	status Valid		PAGE 9/10	

This electronic component has been designed and developed for usage in general electronic equipment only. This product is not authorized for use in equipment where a higher safety standard and reliability standard and reliability standard is especially required or where a failure of the product is reasonably expected to cause severe personal injury or death, unless the parties have executed an agreement specifically governing such use. Moreover Würth Elektronik elSos GmbH & Co KG must be informed about the intent of such usage before the design-in stage. In addition, sufficient reliability evaluation checks for safety must be performed on every electronic component which is used in electricia circuits that require high astept and reliability intended on use in equipment. Wurth Elektronik elSos GmbH & Co KG must be informed about the intent of such usage before the design-in stage. In addition, sufficient reliability evaluation checks for safety must be performed on every electronic component which is used in electricia circuits that require high astept and reliability intended on user and reliability and reliability intended on user and reliability and reliability intended on user and reliability intended on user and reliability intended about the intent of such usage before the design-in stage. In addition, sufficient reliability and reliability intended on user and reliability and reliability intended on user and reliability and reliability intended on user and reliability and reliability intended on user and reliability and re

Important Notes

The following conditions apply to all goods within the product range of Würth Elektronik eiSos GmbH & Co. KG:

1. General Customer Responsibility

Some goods within the product range of Würth Elektronik eiSos GmbH & Co. KG contain statements regarding general suitability for certain application areas. These statements about suitability are based on our knowledge and experience of typical requirements concerning the areas, serve as general guidance and cannot be estimated as binding statements about the suitability for a customer application. The responsibility for the applicability and use in a particular customer design is always solely within the authority of the customer. Due to this fact it is up to the customer to evaluate, where appropriate to investigate and decide whether the device with the specific product characteristics described in the product specification is valid and suitable for the respective customer application or not.

2. Customer Responsibility related to Specific, in particular Safety-Relevant Applications

It has to be clearly pointed out that the possibility of a malfunction of electronic components or failure before the end of the usual lifetime cannot be completely eliminated in the current state of the art, even if the products are operated within the range of the specifications. In certain customer applications requiring a very high level of safety and especially in customer applications in which the malfunction or failure of an electronic component could endanger human life or health it must be ensured by most advanced technological aid of suitable design of the customer application that no injury or damage is caused to third parties in the event of malfunction or failure of an electronic component. Therefore, customer is cautioned to verify that data sheets are current before placing orders. The current data sheets can be downloaded at www.we-online.com.

3. Best Care and Attention

Any product-specific notes, cautions and warnings must be strictly observed. Any disregard will result in the loss of warranty.

4. Customer Support for Product Specifications

Some products within the product range may contain substances which are subject to restrictions in certain jurisdictions in order to serve specific technical requirements. Necessary information is available on request. In this case the field sales engineer or the internal sales person in charge should be contacted who will be happy to support in this matter.

5. Product R&D

Due to constant product improvement product specifications may change from time to time. As a standard reporting procedure of the Product Change Notification (PCN) according to the JEDEC-Standard inform about minor and major changes. In case of further queries regarding the PCN, the field sales engineer or the internal sales person in charge should be contacted. The basic responsibility of the customer as per Section 1 and 2 remains unaffected.

6. Product Life Cycle

Due to technical progress and economical evaluation we also reserve the right to discontinue production and delivery of products. As a standard reporting procedure of the Product Termination Notification (PTN) according to the JEDEC-Standard we will inform at an early stage about inevitable product discontinuance. According to this we cannot guarantee that all products within our product range will always be available. Therefore it needs to be verified with the field sales engineer or the internal sales person in charge about the current product availability expectancy before or when the product for application design-in disposal is considered. The approach named above does not apply in the case of individual agreements deviating from the foregoing for customer-specific products.

7. Property Rights

All the rights for contractual products produced by Würth Elektronik eiSos GmbH & Co. KG on the basis of ideas, development contracts as well as models or templates that are subject to copyright, patent or commercial protection supplied to the customer will remain with Würth Elektronik eiSos GmbH & Co. KG does not warrant or represent that any license, either expressed or implied, is granted under any patent right, copyright, mask work right, or other intellectual property right relating to any combination, application, or process in which Würth Elektronik eiSos GmbH & Co. KG components or services are used.

8. General Terms and Conditions

Unless otherwise agreed in individual contracts, all orders are subject to the current version of the "General Terms and Conditions of Würth Elektronik eiSos Group", last version available at www.we-online.com.

63 6			CHECKED ZAn	REVISION 001.003	DATE (YYYY-MM-DD) 2024-05-10	GENERAL TOLERANCE DIN ISO 2768-1m		PROJECTION METHOD	_ -
		DESCRIPTION	RB SMT	Phototra					
	Würth Elektronik «ISos Grabit & Co. KG EMC & Inductive Solutions Max-Egith-Siz. 1 74638 Waldenburg Germany		Revers	se moun	t Black		ORDER CODE	1201NC3060	
	MORE THAN YOU EXPECT	Tel. +49 (0) 79 42 945 - 0 www.we-online.com elSos@we-online.com	size/type 1206 dome			BUSINESS UNIT eiPal	status Valid		PAGE 10/10

This electronic component has been designed and developed for usage in general electronic equipment only. This product is not authorized for use in equipment where a higher safety standard and reliability standard is especially required or where a failure of the product is reasonably expected to cause severe personal injury or death, unless the parties have executed an agreement specifically governing such use. Moreover Würth Elektronik elSos GmbH & Co KG must be informed about the intent of such usage before the design-in stage. In addition, sufficient reliability evaluation checks for safety must be performed on every electronic component which is used in electronic circuits that require high asteging and reliability functions or performance.